

# 2024 EMPLOYEE BENEFIT GUIDE

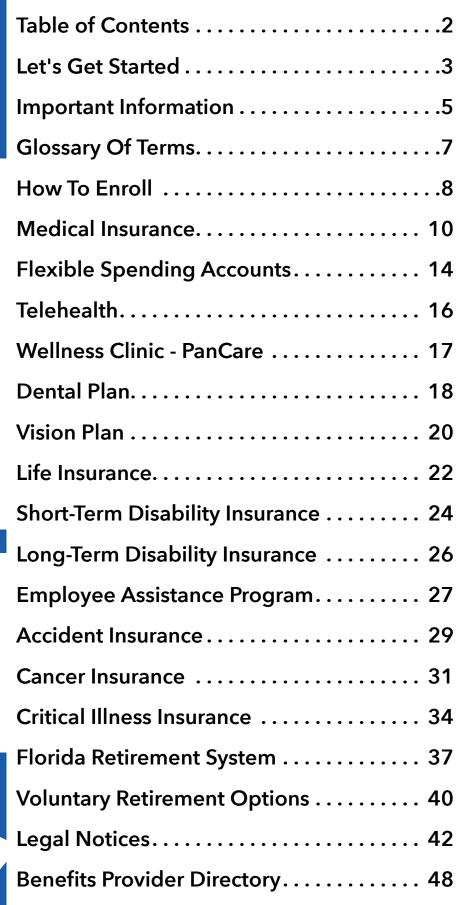
Start Your Journey to Wellness

#### WHAT'S NEW

This year the Short-Term Disability, Employer Life, and Voluntary-Term Life carrier has changed from MetLife to The Standard Insurance Company.

The disability plans will no longer require health questions in order to enroll and will have higher benefit amounts. You may also enroll in the Voluntary-Term Life plan this year up to \$250,000 for yourself and \$50,000 for your spouse without having to answer health questions.

If you (and/or your dependents) have Medicare or will become eligible for Medicare in the next 12 months, a Federal law gives you more choices about your prescription drug coverage. Please see page 43 for more details.



# Let's Get Started



Elections you make during open enrollment are effective from January 1, 2024 – December 31, 2024.

Bay District Schools offers you and your eligible family members a comprehensive and valuable benefits program. We encourage you to educate yourself about your options and choose the best coverage for you and your family.

# **Enrollment & Eligibility**

All full-time employees working an average of 30 hours per week are eligible to enroll in benefits. For specific details, please refer to the plan documents. New full-time employees' benefits for all lines of coverage are retroactively effective as of their date of hire. **This will incur catch-up payments to pay premiums for these coverages in arrears (see page 5).** 

#### How to Enroll

Make your benefit elections online through Benefit Connector (see page 8). Once you have made elections, you will not be able to change them until the next open enrollment period, unless you have a qualifying life event.

#### When to Enroll

## • During your initial eligibility period for 30 calendar days starting from your date of hire

- Benefits for new hires become retroactively effective as of the hire date, but incur catch-up payments (see New Hires: Catch-Up Premiums on page 5)
- Within 30 days of a qualifying life event (see page 4)
- During the annual Open Enrollment period. In 2023, Open Enrollment runs from November 13th November 28th.
  - Benefits you elect during Open Enrollment will be effective from January 1, 2024 December 31, 2024

96% of Americans don't understand basic insurance terminology.\* See our Glossary of Terms on page 7!

\* https://www.policygenius.com/health-insurance/learn/health-insurance-literacy-survey/

### Dependents

Eligible dependents' generally include:

- Your legal spouse
- Your natural, step, adopted, or foster child, as well as a child you have legal guardianship for, who is dependent upon you for support.
- Medical and Dental coverage only allows coverage until the end of the calendar year in which dependents turn 26.
- Vision coverage only allows coverage until the end of the calendar year in which dependents turn 25.
- Dependents 26 years or older, who are incapable of selfsustaining employment by reason of intellectual disability, developmental disability, mental illness or physical disability. This dependent must be primarily dependent upon you for financial support and maintenance on a continuous basis.
- An adult child's spouse and children are not subject to coverage.
- Grandchildren: Eligible for coverage up to 18 months of age. Dependent parent must have been covered at the time of birth for the covered employee's grandchild to be covered from the time of birth.

#### Dependent Verification of Eligibility

When you first enroll, and/or if you change coverage mid-year due to a qualifying event, you will be asked to provide the applicable documents from the following list:

- Spouse Verification Documentation: Marriage Certificate
- Child Verification Documentation: Birth Certificate, court documentation awarding custody or requiring coverage
- Grandchild: Birth Certificate reflecting a current dependent as the parent of the grandchild
- Adult Child with Disability: Same verifications as child, plus a physician's letter verifying the child's dependency status due to being incapable of self-sustaining employment

<sup>1</sup>To see the Dependent Eligibility and Verification Chart, visit www.bay.k12.fl.us/bds-benefits.

# Let's Get Started

## **Payroll Deductions**

New employees will be enrolled in the Flexible Benefits Plan, which pays for benefit premiums on a pretax basis through automatic payroll deduction. The deadline for making your benefits enrollment elections is 30 days from your date of hire.

## **Understanding the Plan**

You have the option to opt-out of the Flexible Benefits Plan and pay your premiums post-tax. It is important that you understand the Plan so that you can make an informed decision regarding whether to participate. You must sign a waiver of participation if you do not want to participate in pretax payroll deductions.

Pretax deduction allows you to pay for your share of certain premiums before taxes. Enrollment is automatic. This feature enables your portion of insurance premiums (group health, dental & vision, and any other qualified insurance premiums) to be deducted before federal withholding or FICA taxes are calculated.

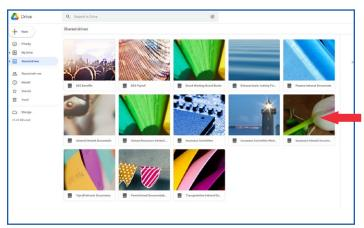
Because you do not pay Social Security taxes on your Flexible Benefits Plan redirection monies, your eventual Social Security benefits at retirement or disability may be reduced. For most employees, the advantages of using the money tax-free will probably outweigh any potential reduction in Social Security benefits in the future.

Individuals participating in pretax deductions must have a qualifying status change event in order to change insurance coverage (see Qualifying Life Events). IF EMPLOYEES DO NOT MAKE CHANGES WITHIN 30 DAYS OF THE QUALIFYING EVENT, CHANGES CAN NOT BE MADE UNTIL THE BEGINNING OF THE NEW PLAN YEAR OF THE INSURANCE COVERAGE (OPEN ENROLLMENT). It is very important that you take appropriate action immediately upon the experience of a qualifying event.

## **Opting-Out of Pretax Deductions**

If you desire not to participate, a waiver form must be submitted. A waiver form is in effect for the **FISCAL YEAR OF JULY 1 THROUGH JUNE 30.** You must submit this waiver to the payroll office prior to **July 1st each year**.

The District's waiver form can be found on the Google Shared Drive in the Insurance Intranet Document folder.



# **Qualifying Life Events**

Some common qualifying events may include:

- Marriage, legal separation, divorce, or death of spouse
- Birth, adoption, or the custody change of an eligible dependent
   Loss of other coverage
- Change in Medicare or Medicaid entitlement
- FMLA or Military Leave

To determine if any of these apply to you, please complete the Qualifying Event Change Request form at www.bay.k12.fl.us/bds-benefits.

NOTE: the IRS does not consider financial hardship a qualifying event to drop coverage.

# Tips to Help You Save Money

#### **Prescription Drugs**

- Find the complete list of covered medications on floridablue.com
- Generics offer the best value
- Know what brand-name drugs are covered under your plan
- Consider a 90-day supply of prescription drugs you take on a regular basis so you're less likely to miss a dose

#### Know in Advance

- Know which providers are in your network by using the provider search tool on floridablue.com
- Download the Teledoc app and configure it before you need it
- Know and locate care facilities in your area including a care clinic or urgent care center near you
- Make use of the Bay Educators Wellness Center

#### Be Proactive in Your Health

- Get information on the cost of medications and treatments to avoid surprises
- Use your preventative care benefits, learn your core health numbers and get more information at **floridablue.com**

#### Use the Appropriate Care Facility

- Take advantage of all your preventative care benefits
- Visit the health care provider most appropriate for your care
- Use the Bay Educators Wellness Center. See page 17 for more information.
- Use Teladoc to speak with a board-certified doctor via video chat or phone, 24/7/365 (see page 16)
- Use in-network national labs to help save money
- Urgent Care centers can save thousands over emergency rooms. Use the ER only for true emergencies.

#### 125 Cafeteria Plan Tax Benefits

Employees may take advantage of, at no cost to them, the tax benefits of a 125 Cafeteria Plan. This plan allows you to pay for your employee benefits on a pretax basis when they are deducted from your paycheck. When you elect to pay for these authorized benefits pretax, you do not pay Federal Income or Social Security taxes on these designated benefit dollars. Therefore, you lower your taxable income. This allows you to take home more of your paycheck, decreasing the net cost of the benefit you are purchasing.

# **IMPORTANT INFORMATION**

## **New Hires: Catch-Up Premiums**

As a benefit to you, Bay District Schools allows the insurance for health, dental, vision, life, and group products to retroactively take effect from your date of hire. This way you're covered for any incidents and appointments that take place as soon as you are hired. The District is required to remit the premium payments for these insurance coverages at the beginning of the month.

This combination of factors requires a calculation and adjustment to recover the employee's contribution of the premium payments back to your date of hire.

After this catch-up period, just one premium as shown on the Benefit Confirmation Statement or Employee Contribution amount will be applied. Future payments will cover the premium cost of benefits effective for each month following the payment.

## An Example Scenario

Let's say you were hired in January of a given year, and will be paid semi-monthly. Semi-monthly paid employees are paid on the last working days of the weeks nearest to the middle and end of the month.

• Benefit premiums will be deducted from each paycheck automatically. You are paid twice a month, so normally half of the total premium is deducted from each paycheck. This pays for coverage for the next month. (For example, the two payments in April will pay for insurance coverage effective during May.)

The initial Catch-Up period, however, will be irregular.

- In this example, your first day of work (hire date) will be January 10.
- All new hires have an Eligibility Period of 30 calendar days starting from their hire date to enroll in benefits.
- In this example, you put off enrolling in benefits until February 4.
- The benefits you enrolled in on February 4 are made effective as of your hire date, January 10. The next pay day will be February 14, which is the next opportunity to deduct accurate premium payments. This means you will owe:
  - 2 deductions to pay for January's coverage
  - 2 more deductions to pay for February's coverage
  - 1 normal, on schedule, ½ premium deduction to pay for the first half of March's coverage

Your real life situation will be unique. To predict your first paycheck's deductions, you need to consider all the variables:

- Your hire date
- The day you enroll in benefits
- Your next pay date after that
- The premium costs for the benefits you enroll in

Together these determine the total catch-up premium amounts, and how many payments you will need to make.

With these effects in mind, it is to your advantage to review your benefits options and enroll as soon as possible after your hire date, rather than wait until near the eligibility period ends. Here are some sample contributions from the previously described example scenario, using 2024 rates from the Instructional Classification.

BENEFIT	COVERAGE	SEMI-MONTHLY
Medical Plan	Employee Only	\$93.57
Dental Plan	Employee Only, High	\$17.20
Vision Plan Employee Only		\$2.58
Optional Life \$100,000		\$17.50
TOTAL REGULAR DEDUCTION		\$130.85

Again, in this example, the first pay date after enrolling will be February 14. The deductions from this check will cover:

- 2 Catch-Up deductions to pay for January's coverage
- 2 more Catch-Up deductions to pay for February
- •1 regular semi-monthly deduction to pay the 1st half of March

MONTH	PREMIUMS	DEDUCTIONS
January Catch-Up	\$ 130.85 X 2	\$261.70
February Catch-Up	\$130.85 X 2	\$261.70
CATCH-UP DEDUCTIONS		\$523.40
March Regular \$130.85		\$130.85
TOTAL DEDUCTION		\$654.25

#### **Instructional Classification**

In accordance with Article 17.5 of the ABCE Master Contract, if a newly hired teacher elects insurance coverage through the District, and election of that coverage requires more than \$300.00 of catch-up payment (the amount beyond the normally deducted premium amount) in a single paycheck, then the District will prorate the catch-up payment amount due over three (3) paychecks. If fewer than three (3) pay periods remain then the amount will be prorated over the remaining number of paychecks to be received.

# **IMPORTANT INFORMATION**

## **Summer Premium Deductions**

Employees in 10-month positions are paid on a 20 check payment cycle. To cover the two months of summer in which they do not work nor are paid, additional premium deductions will be collected. These begin on the first pay check in December, and will continue over the next 12 pay checks.

Normally, half a month's premium is deducted from each paycheck to cover 1 month of benefits. These deductions cover 2 months, divided over 12 pay checks. Using the previous example rates, we could expect the following deduction increase per pay check.

MONTH	PREMIUMS	DEDUCTIONS
June Regular	\$130.85 x 2	\$261.70
July Regular	\$130.85 x 2	\$261.70
TOTAL DEDUCTIONS OWED		\$523.40
December-May Increase	\$523.40 ÷ 12	\$43.62

If the employee retires, resigns, or does not have their contract renewed for the following school year, any summer premiums withheld will be returned to the employee. We cannot provide insurance to an individual who is no longer an employee of Bay District Schools.

## Separation & Coverage

In the event of separation of service, it is understood that all elected coverages will cease at 12:01 a.m. on the last day of the first month that the individual fails to meet any of the applicable eligibility requirements, or ceases to be an employee of Bay District Schools if the employment contract has ended.

The individual will be offered the opportunity to continue with coverage and will have independent election rights through COBRA continuation coverage.

If your contract is non-renewed for the new fiscal year, the following insurance ending dates will apply.

## 2023-24 Insurance Ending Dates

START DATE	END DATE	ENDING DATE
INSTRUCTIONAL, 196	5 DAYS (FULL CONTRA	ACT)
07/31/2023	05/29/2024	07/31/2024
INSTRUCTIONAL, 195 DAYS OR LESS (LATE START)		
ANY	05/29/2024	05/31/2024
LICENSED		
ANY	05/29/2024	05/31/2024
<b>10-MONTH SUPPORT</b>		
08/10/2023	05/24/2024	05/31/2024
ADMINISTRATIVE		
07/01/2023	06/30/2024	06/30/2024

# **Glossary Of Terms**

ACA or AHCA: Affordable (Health) Care Act, sometimes referred to as "Obamacare."

AD&D: Accidental Death and Dismemberment insurance.

**ANNUAL ENROLLMENT**: Designated period of time during which an employee may enroll in group health coverage.

CARRIER: Refers to the insurance company.

**CLAIM**: The request for payment of benefits received in accordance with an insurance policy.

**COPAY**: A copayment is a capped contribution defined in the policy and paid by an insured person each time a medical service is accessed. It must be paid before any policy benefit is payable by an insurance company.

**COINSURANCE**: A payment for covered charges shared on a percentage basis between the covered person and the health plan. For example, the health plan may pay 80% of the allowable charge, with the covered person responsible for the remaining 20%. The 20% amount is then referred to as the coinsurance amount.

**DEDUCTIBLE**: A deductible is the amount you must pay each year before your carrier begins to pay for services. If you have a PPO plan there is usually a separate higher deductible for using out of network providers.

**DEPENDENT**: A person or persons relying on the policyholder for support. May include the spouse and/or unmarried children (whether natural, adopted or step) of an insured policyholder.

**ELIMINATION PERIOD**: This is the time period between injury or illness and the receipt of benefit payments.

EE: Enrolled Employee. This person is the policyholder.

**EOB: Explanation of Benefits**. This is a document produced by your medical insurance carrier that explains their response and action (whether it is payment, denial, or pending) to a medical claim processed on your behalf.

**EOI: Evidence of Insurability**. The medical information you must provide that requires review and approval by the insurance company before coverage becomes effective. This may include medical records and a physical exam.

**GI: Guaranteed Issue**. A person qualifies for a plan without the need to take a prior exam or produce an EOI.

**HIPAA**: **Health Insurance Portability and Accountability Act**. A law passed in 1996 that gives citizens both the right to privacy of their medical records, and a certain level of control over how, when, and with whom those records are shared. This also includes the right to be notified of how, when, and with whom sharing takes place.

**HMO**: **Health Maintenance Organization**. This type of medical plan is Network exclusive. A participant must receive services from in-network providers except in the case of a medical emergency.

**IN-NETWORK**: Refers to the use of providers who participate in the health plan's provider network. Many benefit plans encourage members to use participating in-network providers to reduce out-of-pocket expenses.

**MAIL ORDER PRESCRIPTIONS**: Refers to maintenance drugs. members can order and refill their prescriptions via postal mail, Internet, fax, or telephone. Once filled, the prescriptions are mailed directly to the member's home.

**MAINTENANCE DRUGS**: A medication that is anticipated to be taken regularly for several months to treat a chronic condition such as diabetes, high blood pressure, and asthma. This also includes birth control.

**MAXIMUM OUT-OF-POCKET**: The total amount a covered person must pay before his or her benefits are paid at 100%. Deductible, copayments, and coinsurance may apply towards the maximum out-of-pocket, depending on the plan.

**OAD**: **Overage Dependent**. Those over the age of 18 who are still on their parents' policy due to being a college student, disabled, or meeting other certain criteria.

**OUT-OF-NETWORK**: The use of healthcare providers who have not contracted with the health plan to provide services. HMO members are generally not covered for out-of-network services except in emergency situations. Members enrolled in Preferred Provider Organizations (PPO) and Point of Service (POS) coverage can go out-of-network, but will pay higher out-of-pocket costs.

**PARTICIPATING PROVIDER**: Contracted individual physicians, hospitals, and professional healthcare providers that provide services to its members at a discounted rate.

**PCP: Primary Care Physician**. A doctor elected by the insurance plan member and is part of the plan network. They provide routine care and coordinate other specialized care. The physician you choose as your PCP may be a family or general practitioner, internist, gynecologist, or pediatrician.

**PPO: Preferred Provider Organization**. A network of healthcare providers that contract with a carrier to provide care at a discounted rate. Benefits can be paid for out-of-network doctors at a higher rate. Plans feature office visit copays, deductibles at a variety of levels, and coinsurance to a maximum out-of-pocket expense. Usually includes copays for prescription drugs.

**PREVENTIVE CARE**: Care rendered by a physician to promote health and prevent future health problems for a member who does not exhibit any symptoms. Examples are routine physical examinations and immunizations.

**PREMIUM**: The regular fee to pay for an insurance plan. Employees pay premiums deducted pretax from their paycheck.

**REFERRAL**: A written recommendation by a physician that a member may receive care from a specialty physician or facility.

**SPECIALIST**: A participating physician who provides nonroutine care, such as a dermatologist or orthopedist.

**SPD: Summary Plan Description**. This is the definitive document that outlines the complete terms of a policy.

# How To Enroll



My Info

My Family

Your employer will provide you with the specific site address for the enrollment site. To access the site go to: <u>https://baycountyschools.benefitconnector.com/index.xhtml</u>

User Name and Password are required to enter the enrollment site. If you are a first time user you must go through the registration process. Click on '**Register**' and follow the simple registration instructions. A default User Name will be assigned. You will create your Password.

Start Enrollment 
 My Info 
 My Family 
 My Current Benefits

 Start Enrollment
 My Info 
 My Family 
 My Current Benefits

 During an Open Enrollment period click Start Enrollment to begin the enrollment process. Depending on case settings you may or may not be asked to verify both employee and dependent information. Dependents who are currently listed in the system can be updated and verified at this point. Important: You'll be given the opportunity to add dependents during the actual enrollment process.

 Your demographic information will be displayed in the My Info tab, some of which can be edited. If there is incorrect information in fields that you are not allowed to

edit, please contact your HR Dept and provide them with the correct information. Suggestion: Depending on case settings you may or may not be asked to verify your employee information during the enrollment process. Complete your enrollment first. If you were not asked to verity your information during the enrollment process, you can view/update your information once you've completed enrollment.

Dependents who are currently listed in the system will be displayed in the **My Family** tab. Where allowed you can update and correct dependent information. Suggestion: Depending on case settings you may or may not be asked to verify your dependent information during the enrollment process. Complete your enrollment first. If you were not asked to verity your dependent information during the enrollment process, you can view/update your dependents once you've completed enrollment.

My Current Benefits
 Select My Current Benefits to view a summary of the benefits you are currently enrolled in.
 Selects Documents to view and print any Forms or Documents that have been posted by your employer.
 Selects Settings to change your Password or your Registration information.

Click for additional help information.

# How To Enroll

## **Registering on the Benefit Connector Enrollment Site**

#### Step 1 Login Log on to: baycountyschools.benefitconnector.com Step 2 Username If you have never accessed the site, you must register. From the log in screen, click 'register' to begin Password • registration process. Login Register or Forgot Login/Password Step 3 Register Enter the Registration Information - Last • Name, Date of Birth, Last 4-Digits of SS#. Last Name Date of Birth Click 'Next' to continue. Last 4 Digits of SSN Next Register Step 4 Your Login/Username is TTest Make note of your Login/Username Secret Question What was your High School's Mascot? $\mathbf{v}$ Secret Answer Password must be... Select and answer a Secret Question 1.8 characters 2. Contains a number 3. Upper and lower case letters 4. May not contains personal information 5. May not contains words like 'password' Create and verify a **Password**. ٠ Generated Username TTest Password strength is displayed as Choose Password password is developed. Confirm Password Click 'Next' to continue. Next

Be sure to remember your Login/Username and Password for future access to Benefit Connector. If you forget your Password, it can be reset it by following the instructions for **'Forgot Login/Password'** in the log in box.



# **Medical Plan Comparisons**

PLAN COMPARISONS**	ENHANCED BLUECHOICE 0317	BLUEOPTIONS 03900	HSA-EMPLOYEE ONLY BLUEOPTIONS 05912	HSA-EE+DEPENDENTS BLUEOPTIONS 05913
Deductible	In Network	In Network	In Network	In Network
Per Individual	\$500	\$2000	\$2500	\$5000
• Family	\$1500	Per Person Only	N/A	\$5000
Coinsurance	20%	30%	20%	20%
Out-of-Pocket Maximum				
Per Individual	\$2000	\$6350	\$5800	\$6850
• Family	\$6000	\$12,700	N/A	\$11,600
SERVICES				
Out-Patient Hospital (Surgery)	Deductible + Coinsurance	\$300 Copay	Deductible + Coinsurance	Deductible + Coinsurance
In-Patient Hospital	Deductible + Coinsurance	\$1500 Copay	Deductible + Coinsurance	Deductible + Coinsurance
Ambulatory Surgical Center	Deductible + Coinsurance	Deductible + Coinsurance	Deductible + Coinsurance	Deductible + Coinsurance
Independent Clinical Lab	Coinsurance	\$0	Deductible	Deductible
Out-Patient Diagnostic Testing (Freestanding)	Deductible + Coinsurance	Deductible + Coinsurance	Deductible + Coinsurance	Deductible + Coinsurance
Advanced Imaging Facility Services	Deductible + Coinsurance	\$200 Copay	Deductible + Coinsurance	Deductible + Coinsurance
Provider Services at Hospital/ ER	Deductible + Coinsurance	Deductible + Coinsurance	Deductible + Coinsurance	Deductible + Coinsurance
Emergency Room	\$250 Copay + DED + Coinsurance	\$200 Copay	Deductible + Coinsurance	Deductible + Coinsurance
Ambulance Ground and Air Travel	Deductible + Coinsurance	Deductible + Coinsurance	Deductible + Coinsurance	Deductible + Coinsurance
Urgent Care	\$20 Copay	\$60 Copay	Deductible + Coinsurance	Deductible + Coinsurance
Office Visit - Family Physician	\$20 Copay	\$35 Copay	Deductible + Coinsurance	Deductible + Coinsurance
Office Visit - Specialist	\$50 Copay	\$50 Copay	Deductible + Coinsurance	Deductible + Coinsurance
Adult Wellness Benefit Maximum	Covered at 100%	Covered at 100%	Covered at 100%	Covered at 100%
PRESCRIPTION DRUGS (RETA	AIL)			
Generic	\$10	\$10 Copay	Deductible then \$10 Copay	Deductible then \$10 Copay
Preferred Brand	\$30	20% for <b>Select Brand</b> , or \$50 whichever is greater	Deductible then \$30 Copay	Deductible then \$30 Copay
Non-Preferred Brand	\$50	Not Covered	Deductible then \$50 Copay	Deductible then \$50 Copay
Specialty	\$100	Not Covered	Not Covered	Not Covered
Mail Order	\$14/\$28/\$28	\$25/20% or \$150 whichever is greater	\$25/\$75/\$125	\$25/\$75/\$125

\* Includes access to a Health Savings Account (HSA), see BlueOptions 05192 & 05193 details.

\*\* This is a side-by-side summary of plan highlights. Review the Schedule of Benefits and Plan Summary documents posted on the

District website for complete details.

\*\*\* Select Brand often refers to some Cancer or HIV meds.

# **Medical Plan Premiums**

EMPLOYEE PREMIUMS PER PAYCHECK	ENHANCED BLUECHOICE 0317	BLUEOPTIONS 03900	BLUEOPTIONS 05192/05193* (HSA**)
ADMINISTRATIVE <sup>1</sup>		EMPLOYEE CONTRIBUTION	
Employee	\$187.14	\$0.00	\$0.00
Employee/Spouse	\$1,072.90	\$590.24	\$650.88
Employee/Child(ren)	\$576.90	\$233.15	\$355.62
Employee/Family	\$1,727.34	\$1,061.34	\$1,055.46
INSTRUCTIONAL & LICENSED <sup>2</sup>		EMPLOYEE CONTRIBUTION	
Employee	\$93.57	\$0.00	\$0.00
Employee/Spouse	\$536.45	\$295.12	\$325.44
Employee/Child(ren)	\$288.45	\$116.58	\$177.81
Employee/Family	\$863.67	\$530.67	\$527.73
SUPPORT & CONFIDENTIAL <sup>2</sup>		EMPLOYEE CONTRIBUTION	
Employee	\$78.99	\$0.00	\$0.00
Employee/Spouse	\$521.87	\$280.54	\$310.86
Employee/Child(ren)	\$273.87	\$102.00	\$163.23
Employee/Family	\$849.09	\$516.09	\$513.15

BAY DISTRICT SCHOOL BOARD CONTRIBUTION AMOUNTS PER MONTH	ENHANCED BLUECHOICE 0317	BLUEOPTIONS 03900	BLUEOPTIONS 05192/05193* (HSA**)
ADMINISTRATIVE <sup>1</sup>		BOARD CONTRIBUTION	
Employee		\$602.90	\$584.98 (TO HSA \$65.37)
Employee/Spouse	\$650.35		
Employee/Child(ren)	\$630.35	\$650.35	\$650.35
Employee/Family			
INSTRUCTIONAL & LICENSED <sup>2</sup>	BOARD CONTRIBUTION		
Employee		\$602.90	\$584.98 (TO HSA \$65.37)
Employee/Spouse	\$650.35		
Employee/Child(ren)	\$650.55	\$650.35	\$650.35
Employee/Family			
SUPPORT & CONFIDENTIAL <sup>2</sup>	BOARD CONTRIBUTION		
Employee		\$602.90	\$584.98 (TO HSA \$65.37)
Employee/Spouse			
Employee/Child(ren)	\$679.51	\$679.51	\$679.51
Employee/Family			

NOTE: Contribution rates for individuals in the non-bargaining classifications are pending Board approval.

\* Includes access to a Health Savings Account (HSA), see BlueOptions 05192 & 05193 details.

\*\* Learn more about the District's contributions on Page 12

<sup>1</sup>Positions Paid Monthly <sup>2</sup>Positions Paid Semi-Monthly

# Medical Insurance Provider: FloridaBlue

Florida Blue will provide medical administrative services to Bay District Schools for the new plan year (January – December 2024).

#### Three Medical Options Are Available\*

- Enhanced BlueChoice 0317
- BlueOptions 03900
- BlueOptions 05192 / 05193 (HSA compatible)
  - These plans are the same, but cover different groups:
    - Plan 05192 covers at the individual level
    - Plan 05193 covers at the family level

## BlueChoice Enhanced 0317, BlueOptions 03900, BlueOptions 05192:

- Each plan allows you to choose the physician of your choice. However, to receive your maximum benefit, you should select an in-network doctor. For a list of network providers, visit https://providersearch.floridablue.com or call 1-800-352-2583.
- These plans all cover some items and services even if you haven't yet met the deductible amount. But a copayment or coinsurance may apply. For example, some plans may cover certain preventive services without cost sharing even before you meet your deductible. See a list of covered preventive services at www.healthcare.gov/coverage/preventive-care-benefits/.
- Each plan allows you to see a specialist without a referral.

#### With BlueChoice Enhanced 0317, BlueOptions 03900:

• You may enroll in an Healthcare Flexible Spending Account (FSA) See page 14 for more on FSAs.

#### With BlueOptions 05192 and BlueOptions 05193:

 You will have access to a Health Savings Account (HSA) through HSA Bank. See the District's benefits website at www.bay.k12.fl.us/bds-benefits under Florida Blue: BlueOptions 5192-93 HSA, and the HSA Bank (Health Savings Account) sections for more information.

#### More About HSAs

An HSA is an interest-bearing spending and savings account that you use to pay for eligible healthcare expenses using tax-free dollars. You must be enrolled in either BlueOptions 05912 or BlueOptions 05913 to contribute to the HSA.

If you choose Employee Only coverage, then the district contributes money into your HSA account. The contribution amount is \$65.37 for Administrative, Instructional and Licensed, and \$94.53 for Support and Confidential.

#### Qualifying for an HSA

In order to open an HSA, you must be "HSA Eligible." IRS guidelines say that an HSA Eligible Individual is anyone who:

- Is covered by an HSA-qualified High Deductible Health Plan (HDHP).
- Cannot be claimed as a dependent by another person.
- Isn't covered by some sort of additional, non-HDHP insurance program.
- · Is not enrolled in Medicare.

#### **Annual HSA Contributions**

The IRS sets limits for how much you can contribute to an HSA in each calendar year. These limits, established by the federal government and subject to change, are tied to the rate of inflation. Over-contributing to your HSA leads to an tax penalty.

The 2024 plan year contribution limit is \$4,150 for single and \$8,300 for family.

#### **Catch-up Contributions**

HSA owners age 55 and older can make additional contributions to their HSA called "catch-up contributions." For 2024, the allowed catch-up contribution is \$1,000.

#### Important Facts About High Deductible Health Plans (HDHP) with HSA

The law stipulates that in order to have a Health Savings Account (HSA) you must participate in a qualified High Deductible Health Plan (HDHP). However, if any of the following situations pertain to you, you can participate in the HDHP but NOT the HSA.

- If you enrolled in Medicare or Medicaid, you cannot open an HSA.
- If you have Tricare, you cannot have an HSA because Tricare does not offer an HDHP.
- If you are receiving medical care from the Veteran's Administration for a non-service related disability, you cannot have an HSA.
- Flexible Spending Accounts (FSA) which cover all medically necessary expenses make you ineligible for an HSA.
- Employees may not contribute to an HSA until their FSA account is empty.
- If a spouse participates in a private healthcare plan, Medicare, Medicaid, or Tricare, this will make you ineligible for a HSA if you are also covered.
- If you no longer have an HSA qualified HDHP, you cannot contribute to your HSA, but you can maintain and spend the already deposited funds as stipulated by law.

#### Use It or Save It

Your HSA is your personal account, and you can choose how you want to use it. You can choose to use the funds as you need them for medical care, or pay for medical expenses with other non-HSA funds. You may save the funds for upcoming expenses.

#### Manage Your HSA Account Online

Access real-time account balances, transaction history and statements, as well as track your expenses online. Sign up for online banking today.

- Mobile App Use your iOS (iPhone, iPod Touch, iPad) or Android-powered device to check available balances in your account and view HSA transaction details, save and store receipts using your device's camera, receive account balances and configurable alerts via text message, and access customer service contact information.
- myHealth Portfolio<sup>SM</sup> Use this tool to track your healthcare expenses, submit and retain receipts and claims from multiple insurance and financial account providers. Also view expenses by provider, description, and more.

Note: This is an Employer Benefits Highlights Summary and not a contract. The information in this guide does not include all terms and conditions of the benefits. Please refer to the policy and certificate of coverage online at http://www.bay.k12.fl.us/bds-benefits for complete details.

#### How to Deposit Funds

To maximize HSA tax and savings benefits, begin funding your account as soon as you can. HSA Bank offers several convenient methods for making contributions to your HSA.

- **Payroll Deductions** If your employer offers this option, HSA Bank will facilitate recurring pretax payroll deductions. Contact your employer to complete the appropriate paperwork.
- Online Transfers On HSA Bank's member website, you can transfer funds from an external bank account, such as a personal checking or savings account, to your HSA.
- **Check** Mail your personal check and completed Contribution Form to: HSA Bank, PO Box 939, Sheboygan, WI 53082

# How to Pay for Healthcare Expenses from Your HSA\*

- Health Benefits Debit Card Your HSA Bank Health Benefits Debit Card provides access to your HSA funds at point-of-sale with signature or PIN and at ATMs for withdrawals. The daily debit card limit for the Health Benefits Debit Card is \$5,000 at merchants dedicated to healthcare and \$3,500 at merchants that are not healthcare specific, but offer eligible medical products and/or services (e.g. Walmart, Target, etc.). The number of debit card transactions is limited to five transactions per day. These limits exist as a safeguard against fraudulent activity. We offer multiple options to pay for an expense that exceeds the daily debit card limit. Transaction fees may apply when used with a PIN.<sup>+</sup>
- **Checks** A book of 50 checks can be ordered upon request for an additional fee.<sup>+</sup> You can use these checks to pay providers or reimburse yourself for expenses already incurred. There is no daily limit on dollar amounts.
- Online Transfers On HSA Bank's Member Website or mobile app, you can reimburse yourself for out-of-pocket expenses by making a one-time or reoccurring online transfer from your HSA to your personal checking or savings account. There is a daily limit of \$2,500.
- Online Bill Pay Use this feature to pay medical providers directly from your HSA. There is no daily limit.

HSA Bank's Health Benefits Debit Card can be used for point-ofsale transactions in two ways, signature or PIN. For signature, swipe card, press credit on the keypad, and sign the receipt. To pay using a PIN (fee per PIN transaction may apply<sup>†</sup>), swipe your card, select debit on the keypad, and enter your PIN. To withdraw HSA funds from an ATM (fee per ATM withdrawal may apply<sup>†</sup>), be sure to select the "checking" option (not savings) when asked the type of account you are withdrawing from. HSA Bank limits point-of-sale debit card transactions to medical merchants. As a mechanism for fraud protection, HSA Bank has set daily limits on debit card transactions. These limits are listed in your Deposit Account Agreement and Disclosures Booklet. Debit card transactions are also limited to your current balance.

#### How to use your HSA Mobile App

At HSA Bank, our goal is to help you Own Your Health<sup>SM</sup>. HSA Bank Mobile is all about giving you the tools to take control and better manage your health accounts. Safe and secure, HSA Bank Mobile offers real-time access for all your account needs, 24 hours a day, seven days a week. It's simple, intuitive, and convenient.

#### How to Get Started

- 1. Create your username and password. Register on the Member Website.
- 2. Download HSA Bank Mobile at Google Play or the App Store.
- 3. Login to HSA Mobile and start managing your account on the go.

Note: While the HSA Mobile app is free to download, message and data rates may apply. Check with your mobile services provider for any charges that may apply for data usage on your mobile device. Please refer to the Online Services Agreement for further details regarding HSA Bank mobile banking services.

#### **HSA Investment Opportunities**

HSA Bank provides unique opportunities to invest Health Savings Account (HSA) funds in self-directed investment options. It's a great way to potentially grow HSA funds for healthcare expenses, or save funds as a nest egg for retirement. You must have a minimum of a \$1,000 balance in order to invest funds.

- TD Ameritrade Self-Directed Brokerage Option
- Devenir Self-Directed Mutual Fund Program

## For more information, please contact the Client Assistance Center at 800-357-6246 or www.hsabank.com.

HSA Bank does not provide brokerage/investment services; brokerage services are provided by TD Ameritrade, Inc., member FINRA/SIPC/NFA, and investment services are provided by Devenir. HSA Bank, TD Ameritrade, and Devenir are separate, unaffliated companies and are not responsible for each other's services or policies. Self-directed investment accounts are the sole responsibility of the account owner. Carefully weigh the advantages and disadvantages of investing your HSA funds before doing so. HSA Bank and other business entities receive compensation for providing various services to the funds, including distribution (12b-1) and service fees. Your ability to replace losses in the investment account may be limited by the annual contribution limits of your HSA. HSA Bank does not offer investment advice.

Investment accounts are not FDIC insured and they are not bank guaranteed. Investment accounts are not a deposit account, or an obligation of HSA Bank, and they may lose value. They are not guaranteed by any federal government agency. Performance data and ratings represent past performance and are not a guarantee of future results. Investment returns and principal value will fluctuate and investors' shares, when sold, may be worth more or less than their original cost.

#### **Contact Information**

For more information, contact the Client Assistance Center at 800-357-6246 or www.hsabank.com.

605 N. 8th Street, Ste. 320, Sheboygan, WI 53081

<sup>\*</sup> You can pay for a wide range of IRS-qualified medical expenses with your HSA, including many that aren't typically covered by health insurance plans. This includes deductibles, co-insurance, prescriptions, dental and vision care, and more. For a complete list of IRSqualified medical expenses, visit irs.gov or hsabank.com/IRSQualifiedExpenses.

 $<sup>^{\</sup>rm +}$  For applicable fees, see your HSA Bank Interest and Fee Schedule or Explanation of HSA Bank Fee Changes document.

# Flexible Spending Accounts Provider: Optum Financial



**NOTE**: Flexible Spending Accounts (FSAs) **CANNOT** be enrolled in during the fall Open Enrollment period for existing employees. **These benefits have a Plan Year aligned with the District's fiscal year of July 1 - June 30**. A separate Open Enrollment period just for FSAs will be announced near the end of May next year

New hires may enroll in the currently effective FSA plan within their 30-day period of eligibility with other benefits.

**NOTE**: You cannot enroll in a Healthcare FSA if you participate in the BlueOptions HSA 05192 / 05193 health insurance plan. That plan instead offers an associated Health Savings Account, which functions similarly to a Healthcare FSA. It does not preclude you from enrolling in a Dependent Care FSA.

An FSA plan lets you pay for eligible expenses with contributions from your paycheck pretax. This may help lower your taxable income. There are two types of FSAs – Healthcare FSA and Dependent Care FSA. Enrolling in both or either of these FSA options carries a monthly premium of \$3.10.

At the end of each plan year, you must re-enroll in the plan to continue participating in it. Even if other benefits are passively preserved in a plan year, FSAs never are, and you will need to enroll again and declare your contribution each year.

### Healthcare FSA

A Healthcare FSA is used to pay for eligible medical, dental, vision, and prescription expenses. These expenses can be incurred by you, your spouse, a qualifying child or relative. Your full annual contribution amount is available at the beginning of the plan year, so you don't have to wait for the money to accumulate.

If you have any funds left in your Healthcare FSA at the end of the plan year, and you re-enroll in the Healthcare FSA the following year, up to \$610.00 of the previous balance will roll over into the next year's funds.

## **Dependent Care FSA**

The Dependent Care FSA is a great way to pay for eligible dependent care expenses such as before and after school care, day time babysitting fees, elder care services, nursery and preschool costs. Eligible dependents include your qualifying child up to age 13, spouse and/or relative.

You can request reimbursement from your Dependent Care FSA after your dependent receives a qualified expense. Unlike the Healthcare FSA, your full annual contribution is not available at the beginning of the plan year. You can only get reimbursed up to the amount that is available in your account at that time.

Remember when estimating your childcare expenses that IRS regulations will not allow reimbursement for expenses such as days you are not working – including sick leave, vacation days or breaks in service or days when you do not meet the eligibility requirements. Money put into the account but not reimbursed for Child Care expenses can not be reimbursed to the employee. It is important to plan ahead and not over-estimate your expenses.

NOTE: A Dependent Care FSA may or may not produce greater federal tax savings versus the Dependent Care Tax Credit. You may wish to consult a tax advisor to determine which is best for you.

### **Annual Contribution Limits**

The IRS maximum annual contribution to FSA accounts is:

- For Healthcare FSA: \$3,050.00
- For Dependent Care FSA: \$5,000

#### How the Flexible Benefits Plan Affects You

This is an employee benefit that should result in monthly savings to all eligible employees. However, there are some risks that you need to consider. For details, see the "Flexible Spending Account Handbook" available from the District website at http://www.bay.k12.fl.us/bds-benefits.

# Flexible Spending Accounts Provider: Optum Financial

## **Frequently Asked Questions**

#### How much can I contribute to my accounts?

Beginning January 1, 2023, Health FSA contributions are limited by the IRS to \$3,050 each year. The limit may be adjusted annually to account for inflation increases.

For a Dependent Care Account, the IRS limits contributions to \$5,000 per year if you are married and filing a joint return, or if you are a single parent. If you are married and filing separately, you may contribute up to \$2,500 per year per parent.

# How can I find out my account balance and review transactions?

Account Balance and Claims Status information is available 24 hours a day, seven days a week:

- Visit www.OptumFinancial.com to log into your online account. If it is your first time visiting the site, click on the "Sign In" button to select your user name and password.
- Call the number on the back of your payment card for balance information.

#### How will I be able to access my funds?

You will receive a payment card to access your FSA funds. You can also pay for eligible expenses with any other form of payment and request a withdrawal from your account.

#### When can I request reimbursement from my FSA?

You will have access to the funds in your account on the first day of your plan effective date. If you re-enroll in your FSA during the spring, the funds for that plan year will become available on July 1.

You are eligible to receive funds by check or direct deposit. For quicker reimbursements, sign up for direct deposit in your online account.

#### How do I set up direct deposit?

- Log into your online account and click Settings and Preferences under your name.
- Complete the short, secure form. Be sure to have your bank account and routing numbers on hand.
- Choose Direct Deposit as your preferred method of Claim Reimbursement and click the Confirm button.

# Can I order a replacement or additional card for my spouse or dependent?

Yes. Simply log on to your online account or contact Customer Service to request an additional card.

# What happens if I use my account for a non-eligible expense?

If you file a manual request for reimbursement, the request will be denied. If you used your payment card and the expense is deemed ineligible, you will be required to reimburse your account for that transaction.

#### Do I need to submit a receipt?

You can review if your claim requires receipts online by logging into your account. You need to submit receipts if you see a notice. If a receipt is needed, you will also be notified by email or letter within a week of your payment card swipe. You should always save your receipts even if you have not received such a notice.

You must provide the receipts within the time requested, or the transaction will be deemed ineligible, and you will be required to refund the amount of the transaction. If you fail to submit required receipts within 45 days, your payment card will be deactivated. If you fail to reimburse the account, the amount of the ineligible expenses may be added to your W-2 or withheld from your pay.

#### Is the payment card a debit card?

No, your payment card is a prepaid card. It is provided to give you quick access to your account. The card knows if funds are available and whether your coverage is active. If asked at a merchant, select "credit," to use it without a personal identification number (PIN), or "debit" to use a PIN. Your card comes with a preset PIN, which is the last four digits of your card number.

#### Where can I use my payment card?

Your payment card can be used nationwide at qualified merchants. Examples of qualified merchants may include pharmacies, doctors' offices, vision centers, and hospitals. Your card should only be used to pay for medical expenses eligible under your plan, and you should always save your receipts.

#### Do I need to keep my receipts when I use my card?

YES! We may request documentation any time you use your payment card. Therefore, always hold on to your receipts in case further documentation is requested. Receipts must contain the date of service, name and address of service provider/merchant, description of the service or expense provided, amount charged, and name of person receiving care or service.

Non-itemized cash register tapes, credit card receipts and canceled checks alone do not provide proper substantiation.

#### Can I make changes to my FSA plan?

For Healthcare FSAs, changes in the election amount can only be revised during the plan year if experiencing a qualified status change and the revision must be consistent with the event.

For Dependent Care FSAs, changes in your election amount can be revised during the plan year with no qualified status change requirement.

## For Additional Plan Information

Please refer to your summary plan description, contact the District Insurance Department, or contact Optum Financial Customer Service at 877-292-4040. You may access your account online at www.OptumFinancial.com, or the Optum Financial smartphone app.

This guide does not constitute tax advice. For more assistance, please contact your tax advisor. You can also find more information in IRS Publication 969 at http://www.irs.gov/pub/irs-pdf/p969.pdf. Please keep in mind that your state might have different tax rules. Always refer to your state's tax guidance regarding FSA taxation.

15

# Telehealth Provider: Teladoc

Teladoc. HEALTH

# Talk to a anytime

**Teladoc<sup>®</sup> gives you 24/7/365 access to U.S. board-certified doctors** through the convenience of phone or video consults. It's an affordable alternative to

costly urgent care and ER visits when you need care now.

#### WHEN CAN I USE TELADOC?

Teladoc does not replace your primary care physician. It is a convenient and affordable option for quality care.

- When you need care now
- If you're considering the ER or urgent care center for a nonemergency issue
- On vacation, on a business trip, or away from home
- For short-term prescription refills

#### GET THE CARE YOU NEED

Teladoc doctors can treat many medical conditions, including:

- Cold & flu symptoms
- Allergies
- Bronchitis
- Urinary tract infection
- Respiratory infection
- Sinus problems
- And more!

#### **MEET OUR DOCTORS**

Teladoc is simply a new way to access qualified doctors. All Teladoc doctors:

- Are practicing PCPs, pediatricians, and family medicine physicians
- Average 15 years experience
- Are U.S. board-certified and licensed in your state
- Are credentialed every three years, meeting NCQA standards

With your consent, Teladoc is happy to provide information about your Teladoc consult to your primary care physician.

# Talk to a doctor anytime for Free

Teladoc.com



2-1-800-Teladoc



If there is any discrepancy between the plan details in this benefits guide and the official plan documents, the language in the official plan documents shall prevail as accurate.

# Wellness Clinic - PanCare Provider: Bay Educators Wellness Center



# Welcome to the new

# **Bay Educators Wellness Center**

PanCare of Florida has partnered with Bay Districts Schools to provide quality healthcare services at the Bay Educators Wellness Center. We look forward to serving the healthcare needs of our community's education staff.



# **SERVICES**

- + Primary Care
- + On-Site Medications
- + Urgent Care + Off-Site Full Service Pharmacy
- + Labs
- + Additonal Services Provided

# LOCATION INFORMATION

**Bay Educators Wellness Center** 

1515 June Avenue, 32405 850.818.0025

Full Service Pharmacy (8AM-9PM)

2309 15th Street, 32405 850.818.0455

# **TO SCHEDULE AN APPOINTMENT, VISIT:**

bay.k12.fl.us/bay-educators-wellness-center





# Dental Plan Provider: Delta Dental



## **Dental Care Works for You**

Professional dental care is important. Unfortunately, fitting this expense into your budget isn't always easy. That's why we offer dental insurance through Delta Dental to make care more affordable.

If you are planning major dental work for you and/or your dependents during the upcoming plan year, enrolling in a dental care plan could dramatically reduce your out-of-pocket expenses.

### **Need More Information?**

The dental plan is underwritten by Delta Dental. For an up-to-date listing of providers in your area, go to **deltadentalins.com**, or call 800-521-2651 and mention Group 17951.

## **Premiums Per Paycheck**

COVERAGE LEVEL	MONTHLY	SEMI-MONTHLY			
	LOW OPTION				
Employee Only	\$14.84	\$7.42			
Employee/Spouse	\$25.71	\$12.86			
Employee/Child	\$25.61	\$12.81			
Family	\$39.65	\$19.83			
HIGH OPTION					
Employee Only	\$34.40	\$17.20			
Employee/Spouse	\$59.61	\$29.81			
Employee/Child	\$59.38	\$29.69			
Family	\$91.82	\$45.91			

# Dental Plan Provider: Delta Dental

## **Plan Benefits**

FEATURES	LOW PLAN	HIGH PLAN
Eligibility	Primary enrollee, spouse, and eligible dependent children to the end of the month that the dependent children turn age 26	
Deductibles	\$50 per person / \$150 per family each calendar year	
Waived for Diagnostic & Preventative (D&P) services?	YES	YES
Waived for Orthodontics?	N/A	YES
Coverage Maximum	\$1,000 per person each calendar year	\$1,500 per person each calendar year
D&P counts toward maximum?	YES	NO
Waiting Periods	Basic Benefits, Major Benefits, Prosthodo	ntics, Orthodontics (High Plan Only): NONE
Networks	Benefits and Coverage apply to Delta Dental PPO Dentists, Premier Dentists, an Non-Delta Dental Dentists*	
BENEFITS AND COVERED SERVICES**		
Diagnostic & Preventative • Oral Exams, Cleanings, Routine X-rays, Sealants	80%	100%
Basic Benefits • Fillings	60%	80%
<ul> <li>Endodontics (Root Canals)</li> </ul>	0%	80%
Periodontics (Gum Treatment)	0%	80%
Oral Surgery	60%	80%
Major Benefits <ul> <li>Crowns, Inlays, Onlays, Cast Restorations</li> </ul>	0%	50%
<ul><li>Prosthodontics</li><li>Bridges, Dentures, Implants</li></ul>	0%	50%
Orthodontic Benefits <ul> <li>Adults &amp; Dependent Children</li> </ul>	0%	50%
Out-of-Pocket Maximums	N/A	\$500/Lifetime

\* Reimbursement is based on PPO contracted fees for PPO dentists, Delta Dental Premier® contracted fees for Premier dentists and the program allowance for non-Delta Dental dentists.

\*\* Limitations or waiting periods may apply for some benefits; some services may be excluded from your plan. Reimbursement is based on Delta Dental contract allowances and not necessarily each dentist's actual fees.

# Vision Plan Provider: Humana Vision



## Vision Health Improves Your Overall Health

Routine eye exams can lead to early detection of vision problems and other diseases such as diabetes, hypertension, multiple sclerosis, high blood pressure, osteoporosis, and rheumatoid arthritis.

Our Humana Vision 130 plan offers a network of providers that services your eye care needs. More details can be found in the Humana Vision brochure posted on the District website under benefits, at www.bay.k12.fl.us/bds-benefits.

#### Access Your Health Information Anytime, Anywhere

Whether you prefer downloading a mobile application, using your mobile device or receiving text messages, you have the ability to manage your healthcare needs virtually anywhere, anytime.

Use the MyHumana Mobile app and website to...

- View dental or vision claims
- View your plans and coverage details

#### Download the Mobile App

Download the MyHumana Mobile app from your app store. Search "MyHumana" in the Google Play or App Store.





### **Premiums Per Paycheck**

COVERAGE LEVEL	MONTHLY	SEMI-MONTHLY
Employee Only	\$5.16	\$2.58
Employee/Spouse	\$10.33	\$5.17
Employee/Child	\$12.90	\$6.45
Family	\$18.08	\$9.04

#### **Need More Information?**

The vision plan is underwritten by Humana Vision. For the most up-to-date listing of providers in your area, go to **humana.com**, or call 1-877-398-2980.

# Vision Plan Provider: Humana Vision

## **Plan Benefits**

COVERAGE	IN-NETWORK BENEFIT	OUT-OF-NETWORK REIMBURSEMENT
Exams (includes Dilation) <ul> <li>Retinal Imaging</li> </ul>	\$10 Up to \$39	Up to \$30 Not covered
Contact Lens Exam Options <ul> <li>Standard contacts lens fit and follow-up</li> <li>Premium contacts lens fit and follow-up</li> </ul>	Up to \$40 10% off retail	Not covered Not covered
Frames	\$130 allowance 20% off balance over \$130	\$65 Allowance
Standard Plastic Lenses • Single vision • Bifocal • Trifocal • Lenticular	\$15 \$15 \$15 \$15 \$15	Up to \$25 Up to \$40 Up to \$60 Up to \$100
Covered Lens Options • UV coating • Tint (solid and gradient) • Standard scratch-resistance • Standard polycarbonate - adults • Standard polycarbonate - children < 19 • Standard anti-reflective coating	\$15 \$15 \$15 \$40 \$40 \$40 \$45	Not covered Not covered Not covered Not covered Not covered Not covered
Premium anti-reflective coating     Tier 1     Tier 2     Tier 3	\$57 \$68 80% of charge	Not covered Not covered Not covered
<ul> <li>Standard progressive (add-on to bifocal)</li> </ul>	\$15	Up to \$40
Premium progressive     Tier 1     Tier 2     Tier 3     Tier 4	\$110 \$120 \$135 \$90 copay, 80% of charge -\$120 allowance	Not covered Not covered Not covered Not covered
<ul> <li>Photochromatic / plastic transitions</li> <li>Polarized</li> </ul>	\$75 20% off retail	Not covered Not covered
Contact Lenses* (applies to materials only) • Conventional • Disposable • Medically necessary	\$130 allowance, 15% of balance over \$130 \$130 allowance \$0	\$104 allowance \$104 allowance \$200 allowance
Contact Lenses, Medically Necessary	Covered 100% with \$0 Copay	-
Frequency • Examination • Lenses or contact lenses • Frames	Once every 12 months Once every 12 months Once every 12 months	Once every 12 months Once every 12 months Once every 12 months
Diabetic Eye Testing and Care • Examination (up to 2 services per year) • Retinal Imaging (up to 2 services per year) • Extended Ophthalmoscopy (up to 2 services per year) • Gonioscopy (up to 2 services per year) • Scanning Laser (up to 2 services per year)	\$0 \$0 \$0 \$0 \$0 \$0	Up to \$77 Up to \$50 Up to \$15 Up to \$15 Up to \$33
ADDITIONAL PLAN DISCOUNTS		

Member may receive a 20% discount on items not covered by the plan at network Providers. Members may contact their participating
provider to determine what costs or discounts are available. Discount does not apply to EyeMed Provider's professional services, or contact
lenses. Plan discounts cannot be combined with any other discounts or promotional offers. Services or materials provided by any other
group benefit plan providing vision care may not be covered. Certain brand name Vision Materials may not be eligible for a discount if
the manufacturer imposes a no-discount practice. Frame, Lens, & Lens Option discounts apply only when purchasing a complete pair of
eyeglasses. If purchased separately, members receive 20% off the retail price.

• Members may also receive 15% off retail price or 5% off promotional price for LASIK or PRK from the US Laser Network, owned and operated by LCA Vision. Since LASIK or PRK vision correction is an elective procedure, performed by specialty trained providers, this discount may not always be available from a provider in your immediate location.

\* Plan covers contact lenses or frames, but not both, unless you have the Eye Glass and Contact Lens Rider.

# Life Insurance Provider: The Standard Insurance Company



## **Employer Paid Basic Life**

The District offers Life and Accidental Death and Dismemberment (AD&D) Insurance coverage to you and your dependents.

All full-time employees are provided \$50,000 of Basic Life and AD&D insurance coverage by the District. Completion of enrollment documents must be performed to receive this benefit. Benefit will be reduced by 50% if actively working and age 75.

#### **Optional Supplemental Term Life Insurance Coverage**

Employee Maximum Benefit	\$500,000 in \$10,000 increments
Employee Guarantee Issue	\$250,000 at initial enrollment
Spouse Maximum Benefit	\$500,000 in \$10,000 increments, up to 100% of Employee Election
Spouse Guarantee Issue	\$50,000 at initial enrollment
Child(ren) Up to Age 26 Maximum Benefit	\$10,000
Age Reduction	50% at Age 75 (Employee Only)

Upon hire, each benefit eligible employee may elect additional Supplemental Life and AD&D Insurance coverage in \$10,000 increments up to a maximum of \$250,000 with no Evidence of Insurability (EOI, or a statement of health) required and spouse may enroll in up to \$50,000 without an EOI. Completion of enrollment documents must be performed within 30 days of hire to receive this optional coverage. Premiums for supplemental insurance will be paid via payroll deduction.

During this annual **Open Enrollment Period**, employees may enroll in coverage without having to answer medical questions. After this year, Employees may enroll in \$20,000 of coverage and Spouses may enroll in \$10,000 of insurance without completing an EOI. An EOI form is required for any amount above \$20,000 for employees and \$10,000 for spouses if you are electing coverage outside of your initial enrollment period.

#### **Premiums Per Paycheck**

MONTHLY	SEMI-MONTHLY
RY TERM LIFE & AI	D&D COVERAGE
\$2.90	\$1.45
\$5.80	\$2.90
\$8.70	\$4.35
\$11.60	\$5.80
\$14.50	\$7.25
\$17.40	\$8.70
\$20.30	\$10.15
\$23.20	\$11.60
\$26.10	\$13.05
\$29.00	\$14.50
\$31.90	\$15.95
\$34.80	\$17.40
\$37.70	\$18.85
\$40.60	\$20.30
\$43.50	\$21.75
\$46.40	\$23.20
\$49.30	\$24.65
\$52.20	\$26.10
\$55.10	\$27.55
\$58.00	\$29.00
\$60.90	\$30.45
\$63.80	\$31.90
\$66.70	\$33.35
\$69.60	\$34.80
\$72.50	\$36.25
	RY TERM LIFE & Al         \$2.90         \$5.80         \$8.70         \$11.60         \$14.50         \$17.40         \$20.30         \$23.20         \$26.10         \$29.00         \$31.90         \$34.80         \$37.70         \$40.60         \$43.50         \$46.40         \$49.30         \$55.10         \$58.00         \$60.90         \$63.80         \$66.70         \$69.60

If there is any discrepancy between the plan details in this benefits guide and the official plan documents, the language in the official plan documents shall prevail as accurate.

# Life Insurance Provider: The Standard Insurance Company

#### **Premiums Per Paycheck**

ADDITIONAL VALUE	MONTHLY	SEMI-MONTHLY	
SPOUSE VOLUNTARY TERM LIFE C	OVERAGE		
\$10,000	\$2.74	\$1.37	
\$20,000	\$5.48	\$2.74	
\$30,000	\$8.22	\$4.11	
\$40,000	\$10.96	\$5.48	
\$50,000	\$13.70	\$6.85	
\$60,000	\$16.44	\$8.22	
\$70,000	\$19.18	\$9.59	
\$80,000	\$21.92	\$10.96	
\$90,000	\$24.66	\$12.33	
\$100,000	\$27.40	\$13.70	
\$110,000	\$30.14	\$15.07	
\$120,000	\$32.88	\$16.44	
\$130,000	\$35.62	\$17.81	
\$140,000	\$38.36	\$19.18	
\$150,000	\$41.10	\$20.55	
\$160,000	\$43.84	\$21.92	
\$170,000	\$46.58	\$23.29	
\$180,000	\$49.32	\$24.66	
\$190,000	\$52.06	\$26.03	
\$200,000	\$54.80	\$27.40	
\$210,000	\$57.54	\$28.77	
\$220,000	\$60.28	\$30.14	
\$230,000	\$63.02	\$31.51	
\$240,000	\$65.76	\$32.88	
\$250,000	\$68.50	\$34.25	
CHILD VOLUNTARY TERM LIFE COVERAGE			
\$10,000	\$2.74	\$1.37	

#### **Additional Included Benefits**

There are financial incentives to receive benefits while you attempt to return to work, even only part-time.

Note: Accidental Death and Dismemberment coverage available on the Employee option only.

Your Certificate of Insurance provides full details and is available on the District benefits page at http://www.bay.k12.fl.us/bds-benefits

### **Need More Information?**

The life insurance and AD&D plan is underwritten by The Standard Insurance Company. For more information, see Life Insurance on the District benefits page at www.bay.k12.fl.us/bds-benefits, or go to www.Standard.com.

# Short-Term Disability Insurance Provider: The Standard Insurance Company



## How Does It Work?

A disability can put a lot of things in your life on hold. Unfortunately, expenses aren't one of those things, and they keep coming. If you become disabled, this insurance plan can help you keep up by providing a stable basic income. One of the most common short-term disability claims is for maternity leave. See your plan details for recognized conditions that qualify you as disabled under the plan. Any time you are injured enough that you cannot work, check your eligibility to claim disability insurance.

Short-term disability insurance comes in 7- or 14-Day Elimination Period (EP) plans. In both cases, an injury or illness event must first occur, then an EP must pass. The EP serves a similar purpose to a deductible as in other insurance plans. It also allows time for you, your healthcare providers, and the carrier to determine whether or not the injury or illness qualifies you for disability. After the EP, benefits begin being paid regularly for as long as you are disabled, to a maximum of the Benefit Duration Period.

## 7-Day EP Short-Term Disability

FEATURE	
Elimination Period (EP) for Injuries	7 Days
EP for Sickness	7 Days
Benefit Duration Period	26 Weeks while Disabled
Benefit Amount	60% of Earnings (\$2,000 maximum weekly)
Pre-Existing Condition Limitation	3, 12

#### 7-Day EP Disability Premiums

Your coverage level is based on your annual earnings and your age. That coverage level then determines your monthly premiums. The payroll department will calculate your per paycheck deductions, based on your pay frequency. You can estimate your costs by using these tables.

AGE	MONTHLY
Under 25	\$0.575
25-29	\$0.599
30-34	\$0.616
35-39	\$0.559
40-44	\$0.599
45-49	\$0.729
50-54	\$0.900
55-59	\$1.107
60-64	\$1.323
65-69	\$1.584
70+	\$1.584

#### Example: 24-Year Old With \$30,000 Annual Salary

CALCULATION	AMOUNT
Example Annual Earnings	\$30,000
Weekly Earnings (divide by 52)	\$576.92
Weekly Benefit (60% of earnings) This is what the plan would pay if this person qualified for disability insurance	\$346.15
Value Per \$10 (divide by 10)	\$34.62
Estimated Monthly Contribution (multiply by \$.575 using the Age table above)	\$19.90

# Short-Term Disability Insurance Provider: The Standard Insurance Company

## **14-Day EP Short-Term Disability**

FEATURE	
Elimination Period (EP) for Injuries	14 Days
EP for Sickness	14 Days
Benefit Duration Period	26 Weeks while Disabled
Benefit Amount	60% of Earnings (2,000 maximum weekly)
Pre-Existing Condition Limitation	3, 12

## 14-Day EP Disability Premiums

This plan works identically to the 7-Day EP plan, but with a longer EP and a lower premium. Similarly, your coverage level is based on your annual earnings and your age. You can estimate your costs by using these tables.

AGE	MONTHLY
Under 25	\$0.373
25-29	\$0.389
30-34	\$0.397
35-39	\$0.365
40-44	\$0.389
45-49	\$0.478
50-54	\$0.591
55-59	\$0.721
60-64	\$0.859
65-69	\$1.026
70+	\$1.026

#### Example: 24-Year Old With \$30,000 Annual Salary

CALCULATION	AMOUNT
Example Annual Earnings	\$30,000
Weekly Earnings (divide by 52)	\$576.92
Weekly Benefit (60% of earnings) This is what the plan would pay if this person qualified for disability insurance	\$346.15
Value Per \$10 (divide by 10)	\$34.62
Estimated Monthly Contribution (multiply by \$0.373 using the Age table above)	\$12.91

#### **Estimate Your Costs With Your Information**

CALCULATION	AMOUNT
Your Annual Earnings	
Your Weekly Earnings (divide by 52)	
Your Weekly Benefit (60% of earnings) This is the benefit for your plan	
Value Per \$10 (divide by 10)	
Estimated Monthly Contribution (use Age table)	
If you are paid semi-monthly, divide by 2	

## **Additional Benefits**

The Standard Insurance Company also provides many forms of assistance to return to work. These include access to nurse consultants and case managers, vocational analysis with job modifications or accommodations. There are financial incentives to receive benefits while you attempt to return to work, even only part-time. Your Certificate of Insurance provides full details and is available on the District benefits page at <a href="http://www.bay.k12.fl.us/bds-benefits">http://www.bay.k12.fl.us/bds-benefits</a>.

### **Pre-Existing Condition Limitation:**

You no longer are required to complete an Evidence of Insurability form to enroll in the 7 or 14 day short-term disability plans. Instead, you will be required to satisfy a pre-existing condition limitation. This means The Standard Insurance Company will look back three months prior to the effective date of the plan (January 1, 2024), and anything you were taking medication for, in treatment, or under the care of a physician will not be covered for the first 12 months of the plan. Any new condition will be covered as soon as the elimination period has been satisfied.

### **Need More Information?**

The Short-Term Disability insurance plans are underwritten by The Standard Insurance Company. For more information, see Short-Term Disability on the District benefits page at www.bay.k12.fl.us/bds-benefits, or go to www.Standard.com.

# Long-Term Disability Insurance Provider: The Standard Insurance Company

Long-Term Disability insurance works similarly to Short-Term Disability insurance. Long-Term Disability insurance will have a longer Elimination Period (EP) before benefits will be available. Whether you're out for a few months or several years, this benefit can help you protect your income – and those who depend on it.

The District offers two Long-Term Disability plan options. While both options will cover 60% of your monthly salary, Option 1 has an Elimination Period of 180 days and Option 2 has an Elimination Period of 90 days.

## Long-Term Disability Terms

FEATURE	
Benefit Waiting Period (EP)	180 or 90 Days
Benefit Duration Period	Until Age 65*
Benefit Amount	60% of Earnings (\$100 minimum monthly, \$7,500 maximum monthly)
Pre-Existing Condition Limitation	3, 12

\* Your benefits may apply to a different schedule if your disability occurs near to age 65. See Maximum Benefit Period section.

## Long-Term Disability Premiums

Your benefit amount is a percentage of your annual earnings. That coverage level, combined with your chosen Elimination Period, then determines your monthly premiums. The payroll department will calculate your per paycheck deductions based on your pay frequency. You can estimate your costs by using these tables.

#### Example

CALCULATION	AMOUNT	
Example Annual Earnings	\$30,000	
Monthly Earnings (divide by 12) Cannot exceed maximum of \$12,500	\$2,500	
Multiply by your rate percentage Example uses Option 1: 180-Day EP	Option 1: 180-Day EP x 0.391 = \$977.50	
Monthly Payment (divide by 100)	\$9.78	

#### **Estimate Your Costs With Your Information**

CALCULATION	AMOUNT	
Your Annual Earnings		
Monthly Earnings (divide by 12) Cannot exceed maximum of \$8,333		
Multiply by your rate percentage Choose Option 1 or Option 2	Option 1 180-Day EP x 0.391	Option 2 90-Day EP x 0.51
Your Monthly Payment (divide by 100)		
If you are paid semi-monthly, divide by 2		

#### **Maximum Benefit Period**

If you become disabled before age 62, Long-Term Disability benefits may continue during disability until you reach age 65. If you become disabled at age 62 or older, the benefit duration is determined by your age when disability begins, as per the table below.

AGE	MAXIMUM BENEFIT PERIOD
62	3 years, 6 months
63	3 years
64	2 years, 6 months
65	2 years
66	1 year, 9 months
67	1 year, 6 months
68	1 year, 3 months
69+	1 year

## **Pre-Existing Condition Limitation:**

You no longer are required to complete an Evidence of Insurability form to enroll in the 180 or 90 day long-term disability plans. Instead, you will be required to satisfy a pre-existing condition limitation. This means The Standard Insurance Company will look back three months prior to the effective date of the plan (January 1, 2024), and anything you were taking medication for, in treatment, or under the care of a physician will not be covered for the first 12 months of the plan. Any new condition will be covered as soon as the elimination period has been satisfied.

### **Additional Benefits**

The Standard Insurance Company also provides many forms of assistance to return to work. These include an Employee Assistance Program, and payment assistance with rehabilitation plans or workplace accommodations. There are financial incentives to receive 10% of your pre-disability earnings for participating in an approved rehabilitation program. If you die while receiving benefits, your survivor may be eligible to receive a one-time additional payment. Your Certificate of Insurance provides full details and is available on the District benefits page at http://www.bay.k12.fl.us/bds-benefits.

### **Need More Information?**

The Long-Term Disability insurance plans are underwritten by The Standard Insurance Company. This information is not intended to be a complete description of the insurance coverage available. The policies have exclusions and limitations that may affect any benefits payable. For complete details of coverage and availability, see Voluntary Long-Term Disability (LTD) Coverage on the District website at www.bay.k12.fl.us/bds-benefits.

# **Employee Assistance Program** Provider: The Standard

# A helping hand when you need it.



There are times in life when you might need a little help coping or figuring out what to do. Take advantage of the Employee Assistance Program,<sup>1</sup> which includes WorkLife Services and is available to you and your family in connection with your group insurance from Standard Insurance Company (The Standard). It's confidential - information will be released only with your permission or as required by law.

#### Connection to Resources. Support and Guidance

You, your dependents (including children to age 26)<sup>2</sup> and all household members can contact the program's master's-level counselors 24/7. Reach out through the mobile EAP app or by phone, online, live chat, and email. You can get referrals to support groups, a network counselor, community resources or your health plan. If necessary, you'll be connected to emergency services.


WorkLife Services

Your program includes up to three counseling sessions per issue. Sessions can be done in person, on the phone or through video.

#### EAP services can help with:



Online will preparation and other legal documents



confidential and available

Employee Assistance Program-3 EE

(3/23)

when you need it.

The Standard

#### **Online Resources**

WorkLife Services are included with the Employee Assistance Program. Get help with referrals for important needs like education, adoption, daily living and care for your pet, child or elderly loved one.

Visit healthadvocate.com/standard3 to explore a wealth of information online, including videos, guides, articles, webinars, resources, self-assessments and calculators.

- 1 The EAP service is provided through an arrangement with Health Advocate<sup>SM</sup>, which is not affiliated with The Standard. Health Advocate<sup>SM</sup> is solely responsible for providing and administering the included service. EAP is not an insurance product and is provided to groups of 10-2,499 lives. This service is only available while insured under The Standard's group policy.
- 2 Individual EAP counseling sessions are available to eligible participants 16 years and older; family sessions are available for eligible members 12 years and older, and their parent or guardian. Children under the age of 12 will not receive individual counseling sessions.

#### Standard Insurance Company | 1100 SW Sixth Avenue, Portland, OR 97204 | standard.com

The Standard is a marketing name for StanCorp Financial Group, Inc. and subsidiaries. Insurance products are offered by Standard Insurance Company of Portland, Oregon in all states except New York. Product features and availability vary by state and are solely the responsibility of Standard Insurance Company.

SI 17201

# Employee Assistance Program Provider: Employee Assistance Group



TotalCare EAP Public Safety EAP Educators' EAP Higher Ed EAP HealthCare EAP Union AP

# Counseling Help from Your EAP

If you're feeling overwhelmed by events lately, you aren't alone. Times are indeed tough. But remember, help is just a phone call away through your EAP, which has a variety of free, confidential counseling and support services available 24/7/365. Benefits are available to you and all eligible family members.

## Get help for:

Stress Loss & Grief Money & Debt Problems Relationship & Family Issues Elder & Child Care Legal Issues Health & Wellness Substance Abuse Much More!

- All EAP counseling services start with a phone call, day or night.
- Experienced Masters and Ph.D. level clinical counselors provide immediate support.
- Often, you can resolve your issues just by talking to a counselor, but if not, they will refer you to video counseling or face-to-face counseling with a local counselor for additional help.
- We've built a referral network of more than 40,000 private practice providers throughout the U.S. and Canada to supplement our own counseling services.

If you prefer, login to explore over 25,000 self-help resources covering virtually any problem or issue that you or your family may face.

#### Your EAP can help - call any time: 800.252.4555 | www.theEAP.com

# Accident Insurance

**Provider: Allstate Benefits** 



## What is Accident Insurance?

Accident insurance helps cover out-of-pocket costs related to unexpected injuries like a broken arm or a severe burn. This type of insurance provides benefits for initial care, hospitalization, and follow-up care due to covered accidents. Benefits are paid directly to the employee (unless otherwise assigned), regardless of any other coverage employees have.

Benefits Accident Insurance pays you cash benefits for injuries relating to covered accidents. Your plan may include coverage for a variety of occurrences, such as dismemberment, dislocation, fracture, ambulance services, physical therapy, and more. You can use the cash benefits as you wish for anything from deductibles to treatment copays to rent or other expenses you face. By using Accident Insurance you can:

- Continue protecting your savings, retirement plans, and 401(k) from depletion
- Help protect your home by paying for the mortgage, continue rental payments, or perform needed home repairs for your after care
- Keep up with your family's living expenses such as bills, electricity, and gas

High benefit and Low benefit plans are available. Your coverage is guaranteed, regardless of your current health. The plans are portable, so you can keep your coverage should you leave employment with the District, however you will need to continue making premium payments on your own directly to Allstate Benefits.

A list of covered incidents appears on the next page.

### **Opt-Out**

The Allstate Benefits Accident plan is replacing the MetLife Accident plan effective January 1, 2024. If you are currently enrolled in the MetLife Accident plan you are automatically in enrolled in the Allstate Benefits Accident plan and no action is required; however, if you would like to discontinue your Accident coverage, please login to your Benefits Platform to waive your Accident elections during this year's Open Enrollment.

#### Premiums Per Month

Actual per paycheck deductions will be calculated by the Payroll department based on your frequency of pay.

	MONTHLY		SEMI-MONTHLY	
COVERAGE LEVEL	HIGH PLAN	LOW PLAN	HIGH PLAN	LOW PLAN
Employee Only	\$7.45	\$4.88	\$3.73	\$2.44
Employee/Spouse	\$15.33	\$9.94	\$7.67	\$4.97
Employee/Child	\$15.63	\$10.22	\$7.82	\$5.11
Family	\$19.56	\$12.69	\$9.78	\$6.35

# Accident Insurance Provider: Allstate Benefits

## **Plan Benefits**

BENEFIT TYPE <sup>1</sup>	LOW PLAN COVERAGE	HIGH PLAN COVERAGE
INJURIES	LOW PLAN COVERAGE	HIGH PLAN COVERAGE
Fractures <sup>2</sup>	\$210-\$9,000	\$280-\$12,000
Practures <sup>2</sup> Dislocations <sup>2</sup>	,	,
	\$90-\$9,000	\$120-\$12,000
Second and Third Degree Burns	\$200-\$1,000	\$300-\$1,500
Lacerations	\$100	\$150
Eye Surgery	\$200	\$300
MEDICAL SERVICES & TREATMENT		
Ambulance	\$300 - \$900	\$400 - \$1200
Emergency Room Services Rider	\$300	\$400
Organized Sports Activity Rider	25%	25%
Blood and Plasma	\$600	\$900
Therapy Services (including Physical Therapy)	\$60	\$90
Medical Testing Benefit	\$200	\$300
Medical Appliances	\$250	\$375
Inpatient Surgery	\$2,000	\$3,000
HOSPITAL <sup>3</sup> COVERAGE (ACCIDENT)		
Admission	\$400 (non-ICU) - \$800 (ICU) per accident	\$400 (non-ICU) - \$800 (ICU) per accident
Confinement • Non-ICU • ICU	\$2,000	\$2,000
Inpatient Rehab (paid per accident)	\$200	\$300
ACCIDENTAL DEATH, DISMEMBERMEN	NT	
	\$30,000 \$75,000 for common carrier⁴	\$50,000 \$125,000 for common carrier⁴
OTHER BENEFITS		
Lodging <sup>5</sup> (pays for lodging for companion up to 30 nights per calendar year)	\$200/night up to 31 nights Maximum \$3100 total benefit/calendar year	\$300/night up to 31 nights Maximum \$6200 total benefit/calendar year

## For more information on the plan, including limitations and exclusions, please see the documents under Accident at the District's benefits page at www.bay.k12.fl.us/bds-benefits.

1 Covered services/treatments must be the result of a covered accident as defined in the group policy/certificate. See your Disclosure Statement or Outline of Coverage/Disclosure Document for full details.

2 Chip fractures are paid at 25% of Fracture Benefit and partial dislocations are paid at 25% of Dislocation Benefit.

3 Hospital does not include certain facilities such as nursing homes, convalescent care or extended care facilities. See Allstate Benefits Disclosure Statement or Outline of Coverage/ Disclosure Document for full details.

4 Common Carrier refers to airplanes, trains, buses, trolleys, subways and boats. Certain conditions apply. See your Disclosure Statement or Outline of Coverage/Disclosure Document for specific details. Be sure to review other information contained in this booklet for more details about plan benefits, monthly rates and other terms and conditions.

5 The lodging benefit is not available in all states. It provides a benefit for a companion accompanying a covered insured while hospitalized, provided that lodging is at least 50 miles from insured's primary residence.

# Critical Illness Insurance - Cancer Only Provider: Allstate Benefits



No one is ever really prepared for a life-altering cancer diagnosis. The whirlwind of appointments, test, treatments and medications can add to your stress levels.

The treatment to recovery is vital, but it can also be expensive. Your medical coverage may only cover some of the costs associated with treatment. You're still responsible for deductibles and coinsurance. If treatment keeps you out of work, the financial worries can grow quickly and stress levels may rise.

Critical Illness coverage helps provide financial support if you are diagnosed. With the expense of treatment often high, seeking the treatment you need could seem like a financial burden. When a diagnosis occurs, you need to be focused on getting better and taking control of your health, not stressing over financial worries.

#### How It Works

You choose benefits to protect yourself and any family members if diagnosed with cancer. Then, if diagnosed, you will receive a cash benefit based on the percentage payable for the condition.

#### **Meeting Your Needs**

- Guaranteed Issus coverage, subject to exclusions and limitations
- Coverage available for individual and child(ren) or family

- Covered Spouse and Child(ren) receive 50% of your Benefit Amount

- Benefits paid regardless of any other medical or disability plan coverage

- Premiums are affordable and conveniently payroll deducted Coverage may be continued; refer to your certificate for details

### **Plan Benefits**

ELIGIBLE PERSON	INITIAL BENEFIT*
Employee	\$10,000 or \$20,000
Spouse/Domestic Partner	50% of the Employee's Initial Benefit
Dependent Child(ren)	50% of the Employee's Initial Benefit

\* Limitations and exclusions may apply. The initial benefit coverage is guaranteed provided you are actively at work. For spouses, domestic partners, or dependent children, their coverage is likewise guaranteed while you are actively at work, and they must not be subject to a medical condition as set forth in the Certificate, See Human Resources or contact Allstate Benefits for details.

COVERED CANCERS	INITIAL BENEFIT	RECURRENCE BENEFIT
Full Benefit Cancer	100% of Initial Benefit	50% of Initial Benefit
Partial Benefit Cancer	25% of initial Benefit	12.5% of Initial Benefit

## **Health Screening Benefit**

Allstate Benefits will provide an annual benefit of \$50 per calendar year for taking one of the eligible screening/prevention measures. Allstate Benefits will pay only one health screening benefit per covered person per calendar year. A list of eligible screening/prevention measures are listed on the following page.

# Critical Illness Insurance - Cancer Only Provider: Allstate Benefits

#### **Premiums - Monthly**

		<b>,</b>		
AGE	EMPLOYEE ONLY	EMPLOYEE/ SPOUSE	EMPLOYEE/ CHILDREN	FAMILY
PER \$10,	000 OF CO	VERAGE: N	ON-TOBAC	CO USER
18-24	\$0.52	\$0.78	\$0.52	\$0.78
25-29	\$0.87	\$1.31	\$0.87	\$1.31
30-34	\$1.56	\$2.35	\$1.56	\$2.35
35-39	\$2.54	\$3.81	\$2.54	\$3.81
40-44	\$3.94	\$5.91	\$3.94	\$5.91
45-49	\$5.60	\$8.41	\$5.60	\$8.41
50-54	\$7.71	\$11.57	\$7.71	\$11.57
55-59	\$9.65	\$14.47	\$9.65	\$14.47
60-64	\$13.27	\$19.90	\$13.27	\$19.90
65-69	\$13.50	\$20.25	\$13.50	\$20.25
70+	\$13.50	\$20.25	\$13.50	\$20.25
PER \$	10,000 OF (	COVERAGE	: TOBACCO	USER
18-24	\$0.59	\$0.88	\$0.59	\$0.88
25-29	\$0.88	\$1.32	\$0.88	\$1.32
30-34	\$1.56	\$2.35	\$1.56	\$2.35
35-39	\$2.74	\$4.11	\$2.74	\$4.11
40-44	\$4.04	\$6.06	\$4.04	\$6.06
45-49	\$6.18	\$9.27	\$6.18	\$9.27
50-54	\$9.50	\$14.25	\$9.50	\$14.25
55-59	\$13.20	\$19.79	\$13.20	\$19.79
60-64	\$19.53	\$29.30	\$19.53	\$29.30
65-69	\$22.09	\$33.13	\$22.09	\$33.13
70+	\$24.28	\$36.41	\$24.28	\$36.41

#### (Semi-Monthly Rates on the following page)

#### **Eligible Screening/Prevention Measures**

- Biopsy for cancer and skin cancer
- Blood Chemistry Panel
- Bloot Tests for Triglycerides
- CA15-3 (Breast Cancer)
- CA125 (Ovarian Cancer)
- CEA (Colon Cancer)
- PSA (Prostate Cancer)
- Chest X-ray
- Clinical Testicular Exam
- CBC (Blood Count)
- Colonoscopy
- Doppler Screening
   Constitute of
- (Cancer, Carotids or peripheral vascular disease)
- Echocardiogram
- EKG (Electrocardiogram)
- EEG (Electroencephalogram)
- Endoscopy
- Fasting Blood or Plasma Glucose Test
- Flexible Sigmoidoscopy
- Hemoglobin A1C
- Hemoccult Stool Analysis
- HPV (Human Papillomavirus) Vaccination

#### **Premiums - Monthly**

AGE	EMPLOYEE ONLY	EMPLOYEE/ SPOUSE	EMPLOYEE/ CHILDREN	FAMILY	
PER \$20,000 OF COVERAGE: NON-TOBACCO USER					
18-24	\$1.04	\$1.56	\$1.04	\$1.56	
25-29	\$1.74	\$2.61	\$1.74	\$2.61	
30-34	\$3.13	\$4.69	\$3.13	\$4.69	
35-39	\$5.08	\$7.62	\$5.08	\$7.62	
40-44	\$7.88	\$11.82	\$7.88	\$11.82	
45-49	\$11.21	\$16.81	\$11.21	\$16.81	
50-54	\$15.42	\$23.13	\$15.42	\$23.13	
55-59	\$19.30	\$28.95	\$19.30	\$28.95	
60-64	\$26.53	\$39.80	\$26.53	\$39.80	
65-69	\$27.00	\$40.50	\$27.00	\$40.50	
70+	\$27.00	\$40.50	\$27.00	\$40.50	
PER \$	20,000 OF	COVERAGE	: TOBACCO	USER	
18-24	\$1.17	\$1.76	\$1.17	\$1.76	
25-29	\$1.75	\$2.63	\$1.75	\$2.63	
30-34	\$3.13	\$4.69	\$3.13	\$4.69	
35-39	\$5.48	\$8.22	\$5.48	\$8.22	
40-44	\$8.08	\$12.11	\$8.08	\$12.11	
45-49	\$12.36	\$18.53	\$12.36	\$18.53	
50-54	\$18.99	\$28.49	\$18.99	\$28.49	
55-59	\$26.39	\$39.59	\$26.39	\$39.59	
60-64	\$39.07	\$58.60	\$39.07	\$58.60	
65-69	\$44.17	\$66.26	\$44.17	\$66.26	
70+	\$48.55	\$72.83	\$48.55	\$72.83	

- Lipid Panel (Total Cholesterol Count)
- Mammography (Breast Ultrasound)
- Oral Cancer Screening
- Pap Smear (Including ThinPrep Pap Test)
- Sampling of Blood or Tissue for genetic testing for cancer risk
- Serum Protein Electrophoresis (Test for Myeloma)
- Skin Cancer Screening
- Skin Exam
- Stress Test (Bike or Treadmill)
- Testing for Donation of Bone Marrow (Includes HLA Human Leukocyte Antigen)
- Thermography
- Two-Hour Post-Load Plasma Glucose Test
- Ultrasound Screening of abdominal aorta and aortic aneurysms
- Ultrasound Screening for cancer detection

#### **Need More Information?**

For more information on the plan, including limitations and exclusions, please see the documents under Cancer at the District's benefits page at www.bay.k12.fl.us/bds-benefits.

# Critical Illness Insurance - Cancer Only Provider: Allstate Benefits

#### **Premiums - Semi-Monthly**

AGE	EMPLOYEE ONLY	EMPLOYEE/ SPOUSE	EMPLOYEE/ CHILDREN	FAMILY
PER \$10,	,000 OF CO	VERAGE: N	ON-TOBAC	CO USER
18-24	\$0.26	\$0.39	\$0.26	\$0.39
25-29	\$0.44	\$0.66	\$0.44	\$0.66
30-34	\$0.78	\$1.18	\$0.78	\$1.18
35-39	\$1.27	\$1.91	\$1.27	\$1.91
40-44	\$1.97	\$2.96	\$1.97	\$2.96
45-49	\$2.80	\$4.21	\$2.80	\$4.21
50-54	\$3.86	\$5.79	\$3.86	\$5.79
55-59	\$4.83	\$7.24	\$4.83	\$7.24
60-64	\$6.64	\$9.95	\$6.64	\$9.95
65-69	\$6.75	\$10.13	\$6.75	\$10.13
70+	\$6.75	\$10.13	\$6.75	\$10.13
PER \$	10,000 OF	COVERAGE	: TOBACCO	USER
18-24	\$0.30	\$0.44	\$0.30	\$0.44
25-29	\$0.44	\$0.66	\$0.44	\$0.66
30-34	\$0.78	\$1.18	\$0.78	\$1.18
35-39	\$1.37	\$2.06	\$1.37	\$2.06
40-44	\$2.02	\$3.03	\$2.02	\$3.03
45-49	\$3.09	\$4.64	\$3.09	\$4.64
50-54	\$4.75	\$7.13	\$4.75	\$7.13
55-59	\$6.60	\$9.90	\$6.60	\$9.90
60-64	\$9.77	\$14.65	\$9.77	\$14.65
65-69	\$11.05	\$16.57	\$11.05	\$16.57
70+	\$12.14	\$18.21	\$12.14	\$18.21

#### **Premiums - Semi-Monthly**

AGE	EMPLOYEE ONLY	EMPLOYEE/ SPOUSE	EMPLOYEE/ CHILDREN	FAMILY
PER \$20,	,000 OF CO	VERAGE: N	ON-TOBAC	CO USER
18-24	\$0.52	\$0.78	\$0.52	\$0.78
25-29	\$0.87	\$1.31	\$0.87	\$1.31
30-34	\$1.57	\$2.35	\$1.57	\$2.35
35-39	\$2.54	\$3.81	\$2.54	\$3.81
40-44	\$3.94	\$5.91	\$3.94	\$5.91
45-49	\$5.61	\$8.41	\$5.61	\$8.41
50-54	\$7.71	\$11.57	\$7.71	\$11.57
55-59	\$9.65	\$14.48	\$9.65	\$14.48
60-64	\$13.27	\$19.90	\$13.27	\$19.90
65-69	\$13.50	\$20.25	\$13.50	\$20.25
70+	\$13.50	\$20.25	\$13.50	\$20.25
PER \$	20,000 OF (	COVERAGE	: TOBACCO	USER
18-24	\$0.59	\$0.88	\$0.59	\$0.88
25-29	\$0.88	\$1.32	\$0.88	\$1.32
30-34	\$1.57	\$2.35	\$1.57	\$2.35
35-39	\$2.74	\$4.11	\$2.74	\$4.11
40-44	\$4.04	\$6.06	\$4.04	\$6.06
45-49	\$6.18	\$9.27	\$6.18	\$9.27
50-54	\$9.50	\$14.25	\$9.50	\$14.25
55-59	\$13.20	\$19.80	\$13.20	\$19.80
60-64	\$19.54	\$29.30	\$19.54	\$29.30
65-69	\$22.09	\$33.13	\$22.09	\$33.13
70+	\$24.28	\$36.42	\$24.28	\$36.42

## Opt-Out

The Allstate Benefits Critical Illness Cancer Only plan is replacing the MetLife Cancer plan effective January 1, 2024. If you are currently enrolled in the MetLife Cancer plan you are automatically enrolled in the Allstate Benefits Critical Illness Cancer Only plan and no action is required; however, if you would like to discontinue your Cancer coverage, please login to your Benefits Platform to waive your Critical Illness Cancer Only elections during this year's Open Enrollment.

33

# Critical Illness Insurance

Provider: Allstate Benefits



# **Ready For Anything**

Critical Illness Insurance pays you cash benefits to cover critical illness costs as you see fit. Allstate Benefits Critical Illness Insurance plan means that you will have added financial resources to help with medical costs or ongoing living expenses. You can use funds to help pay for procedures, specialized treatment costs, transportation needs, child care, or anything in-between. Some critical illnesses covered by the plan include but are not limited to:

- Heart attack
- Stroke
- Major organ failure
- Endstage renal failure
- Coma
- Paralysis
- Cancer screening services

The covered conditions must be caused by underlying diseases as defined in the plan. Benefits will be based on the face amount in effect on the critical illness date of diagnosis.

## **Benefit Highlights**

- Benefits are paid in addition to any other medical insurance coverage you may have
- Benefits are paid in a lump-sum upon initial diagnosis of a covered condition, or its recurrence
- Dependent coverage is 50% of employee amount, and is included in employee cost
- The maximum total lifetime benefit you can receive is 300% of the benefit amount elected
- Rates are based on attained age, as shown in Premiums Per Month on the next page
- Coverage may be continued after employment with the District ceases (see certificate for details)
- Health Screening Benefit

## Plan Benefits

ELIGIBLE PERSON	INITIAL BENEFIT*			
Employee	\$10,000 o	r \$20,000		
Spouse/Domestic Partner	50% of the Employ	ee's Initial Benefit		
Dependent Child(ren)	50% of the Employ	ee's Initial Benefit		
COVERED	INITIAL	RECURRENCE		
CONDITIONS*	BENEFIT	BENEFIT		
Heart Attack	100% of Initial Benefit	50% of Initial Benefit		
Stroke	100% of Initial Benefit	50% of Initial Benefit		
Coronary Artery Bypass Graft	100% of Initial Benefit	50% of Initial Benefit		
Kidney Failure	100% of Initial Benefit	Not Applicable		
Major Organ Transplant	100% of Initial	Not Applicable		

\* Limitations and exclusions may apply. The initial benefit coverage is guaranteed provided you are actively at work. For spouses, or dependent children, their coverage is likewise guaranteed while you are actively at work, and they must not be subject to a medical condition as set forth in the Certificate, See Human Resources or contact Allstate Benefits for details.

Benefit

#### **Additional Covered Conditions:**

- Advance Alzheimer's Disease
- Advanced Parkinson's Disease
- Benign Brain Tumor

Major Organ Transplant

- Coma
- Loss of Hearing
- Loss of Sight
- Loss of Speech
- Paralysis

Not Applicable

# **Critical Illness Insurance Provider: Allstate Benefits**

#### **Premiums - Monthly**

AGE	EMPLOYEE ONLY	EMPLOYEE/ SPOUSE	EMPLOYEE/ CHILDREN	FAMILY	
PER \$10,000 OF COVERAGE: NON-TOBACCO USER					
18-24	\$2.50	\$4.02	\$2.50	\$4.02	
25-29	\$2.81	\$4.48	\$2.81	\$4.48	
30-34	\$3.19	\$5.04	\$3.19	\$5.04	
35-39	\$3.66	\$5.75	\$3.66	\$5.75	
40-44	\$4.49	\$7.00	\$4.49	\$7.00	
45-49	\$5.59	\$8.64	\$5.59	\$8.64	
50-54	\$6.55	\$10.08	\$6.55	\$10.08	
55-59	\$7.64	\$11.71	\$7.64	\$11.71	
60-64	\$9.33	\$14.25	\$9.33	\$14.25	
65-69	\$12.40	\$18.86	\$12.40	\$18.86	
70+	\$16.33	\$24.75	\$16.33	\$24.75	
PER \$	10,000 OF (	COVERAGE	TOBACCO	USER	
18-24	\$2.69	\$4.29	\$2.69	\$4.29	
25-29	\$2.99	\$4.74	\$2.99	\$4.74	
30-34	\$3.55	\$5.59	\$3.55	\$5.59	
35-39	\$4.40	\$6.87	\$4.40	\$6.87	
40-44	\$5.64	\$8.71	\$5.64	\$8.71	
45-49	\$7.50	\$11.51	\$7.50	\$11.51	
50-54	\$10.01	\$15.27	\$10.01	\$15.27	
55-59	\$12.04	\$18.31	\$12.04	\$18.31	
60-64	\$15.19	\$23.04	\$15.19	\$23.04	
65-69	\$20.46	\$30.95	\$20.46	\$30.95	
70+	\$25.34	\$38.27	\$25.34	\$38.27	

#### **Specified Condition and Infectious Disease Rider**

Diagnosis of one of the follow specified conditions or infectious diseases:

- Acute Respiratory Distress Syndrome (ARDS)
- Adrenal Insufficiency (Addison's Disease)
- Lou Gehrig's Disease (ALS)
- Bacteria Meningitis
- Cerebral Palsy
- Cystic Fibrosis
- Diphtheria
- Encephalitis
- Huntington's Chorea
- Legionnaires' Disease (Confirmation by Culture or Sputum)
- Malaria
- Multiple Sclerosis
- Muscular Dystrophy Myasthenia Gravia
- Necrotizing Fasciitis
- Osteomyelitis
- Poliomyelitis
- Rabies
- Scleroderma
- Sickle cell Anemia
- Systemic Lupus
- Tetanus
- Tuberculosis

## **Premiums - Monthly**

AGE	EMPLOYEE ONLY	EMPLOYEE/ SPOUSE	EMPLOYEE/ CHILDREN	FAMILY	
PER \$20,000 OF COVERAGE: NON-TOBACCO USER					
18-24	\$4.51	\$7.02	\$4.51	\$7.02	
25-29	\$5.13	\$7.95	\$5.13	\$7.95	
30-34	\$5.88	\$9.07	\$5.88	\$9.07	
35-39	\$6.82	\$10.48	\$6.82	\$10.48	
40-44	\$8.49	\$12.99	\$8.49	\$12.99	
45-49	\$10.67	\$16.27	\$10.67	\$16.27	
50-54	\$12.59	\$19.15	\$12.59	\$19.15	
55-59	\$14.77	\$22.42	\$14.77	\$22.42	
60-64	\$18.16	\$27.50	\$18.16	\$27.50	
65-69	\$24.30	\$36.71	\$24.30	\$36.71	
70+	\$32.16	\$48.49	\$32.16	\$48.49	
PER \$	20,000 OF (	COVERAGE	: TOBACCO	USER	
18-24	\$4.87	\$7.57	\$4.87	\$7.57	
25-29	\$5.47	\$8.47	\$5.47	\$8.47	
30-34	\$6.60	\$10.16	\$6.60	\$10.16	
35-39	\$8.31	\$12.72	\$8.31	\$12.72	
40-44	\$10.77	\$16.42	\$10.77	\$16.42	
45-49	\$14.50	\$22.00	\$14.50	\$22.00	
50-54	\$19.52	\$29.53	\$19.52	\$29.53	
55-59	\$23.57	\$35.62	\$23.57	\$35.62	
60-64	\$29.87	\$45.07	\$29.87	\$45.07	
65-69	\$40.41	\$60.88	\$40.41	\$60.88	
70+	\$50.17	\$75.52	\$50.17	\$75.52	

#### Health Screening Benefit

Allstate Benefits will provide an annual benefit of \$50 per calendar year for taking one of the eligible screening/prevention measures. Allstate Benefits will pay only one health screening benefit per covered person per calendar year. See the list of eligible screening/prevention measures.

#### **Eligible Screening/Prevention Measures**

- Biopsy for cancer and skin cancer
- Blood Chemistry Panel
- Bloot Tests for Triglycerides
- CA15-3 (Breast Cancer)
- CA125 (Ovarian Cancer)
- CEA (Colon Cancer)
- PSA (Prostate Cancer)
- Chest X-ray
- Clinical Testicular Exam
- CBC (Blood Count)
- Colonoscopy
- Doppler Screening
  - (Cancer, Carotids or peripheral vascular disease)
- Echocardiogram
- EKG (Electrocardiogram)
- EEG (Electroencephalogram)
- Endoscopy

# Critical Illness Insurance Provider: Allstate Benefits

#### **Premiums - Semi-Monthly**

AGE	EMPLOYEE ONLY	EMPLOYEE/ SPOUSE	EMPLOYEE/ CHILDREN	FAMILY		
PER \$10,000 OF COVERAGE: NON-TOBACCO USER						
18-24	\$1.25	\$2.01	\$1.25	\$2.01		
25-29	\$1.41	\$2.24	\$1.41	\$2.24		
30-34	\$1.60	\$2.52	\$1.60	\$2.52		
35-39	\$1.83	\$2.88	\$1.83	\$2.88		
40-44	\$2.25	\$3.50	\$2.25	\$3.50		
45-49	\$2.80	\$4.32	\$2.80	\$4.32		
50-54	\$3.28	\$5.04	\$3.28	\$5.04		
55-59	\$3.82	\$5.86	\$3.82	\$5.86		
60-64	\$4.67	\$7.13	\$4.67	\$7.13		
65-69	\$6.20	\$9.43	\$6.20	\$9.43		
70+	\$8.17	\$12.38	\$8.17	\$12.38		
PER \$10,000 OF COVERAGE: TOBACCO USER						
18-24	\$1.35	\$2.15	\$1.35	\$2.15		
25-29	\$1.50	\$2.37	\$1.50	\$2.37		
30-34	\$1.78	\$2.80	\$1.78	\$2.80		
35-39	\$2.20	\$3.44	\$2.20	\$3.44		
40-44	\$2.82	\$4.36	\$2.82	\$4.36		
45-49	\$3.75	\$5.76	\$3.75	\$5.76		
50-54	\$5.01	\$7.64	\$5.01	\$7.64		
55-59	\$6.02	\$9.16	\$6.02	\$9.16		
60-64	\$7.60	\$11.52	\$7.60	\$11.52		
65-69	\$10.23	\$15.48	\$10.23	\$15.48		
70+	\$12.67	\$19.14	\$12.67	\$19.14		

- Fasting Blood or Plasma Glucose Test
- Flexible Sigmoidoscopy
- Hemoglobin A1C
- Hemoccult Stool Analysis
- HPV (Human Papillomavirus) Vaccination
- Lipid Panel (Total Cholesterol Count)
- Mammography (Breast Ultrasound)
- Oral Cancer Screening
- Pap Smear (Including ThinPrep Pap Test)
- Sampling of Blood or Tissue for genetic testing for cancer risk
- Serum Protein Electrophoresis (Test for Myeloma)
- Skin Cancer Screening
- Skin Exam
- Stress Test (Bike or Treadmill)
- Testing for Donation of Bone Marrow (Includes HLA Human Leukocyte Antigen)
- Thermography
- Two-Hour Post-Load Plasma Glucose Test
- Ultrasound Screening of abdominal aorta and aortic aneurysms
- Ultrasound Screening for cancer detection

#### **Premiums - Semi-Monthly**

AGE	EMPLOYEE ONLY	EMPLOYEE/ SPOUSE	EMPLOYEE/ CHILDREN	FAMILY		
PER \$20,000 OF COVERAGE: NON-TOBACCO USER						
18-24	\$2.26	\$3.51	\$2.26	\$3.51		
25-29	\$2.57	\$3.98	\$2.57	\$3.98		
30-34	\$2.94	\$4.54	\$2.94	\$4.54		
35-39	\$3.41	\$5.24	\$3.41	\$5.24		
40-44	\$4.25	\$6.50	\$4.25	\$6.50		
45-49	\$5.34	\$8.14	\$5.34	\$8.14		
50-54	\$6.30	\$9.58	\$6.30	\$9.58		
55-59	\$7.39	\$11.21	\$7.39	\$11.21		
60-64	\$9.08	\$13.75	\$9.08	\$13.75		
65-69	\$12.15	\$18.36	\$12.15	\$18.36		
70+	\$16.08	\$24.25	\$16.08	\$24.25		
PER \$20,000 OF COVERAGE: TOBACCO USER						
18-24	\$2.44	\$3.79	\$2.44	\$3.79		
25-29	\$2.74	\$4.24	\$2.74	\$4.24		
30-34	\$3.30	\$5.08	\$3.30	\$5.08		
35-39	\$4.16	\$6.36	\$4.16	\$6.36		
40-44	\$5.39	\$8.21	\$5.39	\$8.21		
45-49	\$7.25	\$11.00	\$7.25	\$11.00		
50-54	\$9.76	\$14.77	\$9.76	\$14.77		
55-59	\$11.79	\$17.81	\$11.79	\$17.81		
60-64	\$14.94	\$22.54	\$14.94	\$22.54		
65-69	\$20.21	\$30.44	\$20.21	\$30.44		
70+	\$25.09	\$37.76	\$25.09	\$37.76		

#### **Need More Information?**

For more information on the plan, including limitations and exclusions, please see the documents under Critical Illness at the District benefits page at www.bay.k12.fl.us/bds-benefits, or contact www.allstate.com.

### **Opt-Out**

The Allstate Benefits Critical Illness plan is replacing the MetLife Critical Illness plan effective January 1, 2024. If you are currently enrolled in the MetLife Critical Illness plan you are automatically enrolled in the Allstate Benefits Critical Illness plan and no action is required; however, if you would like to discontinue your Critical Illness coverage, please login to your Benefits Platform to waive your Critical Illness elections during this year's Open Enrollment.

The coverage is provided under forms GVAP6 and GCIP5, or state variations thereof. The coverage has exclusions and limitations. Contact your benefits representative for full details. Allstate Benefits is the marketing name used by American Heritage Life Insurance Company (Home Office, Jacksonville, FL), a subsidiary of The Allstate Corporation.

# Florida Retirement System

# CHOOSE YOUR FRS RETIREMENT PLAN



## Welcome!

Coming to work here was a great choice. Now you have another important choice to make: which retirement plan to join. The Florida Retirement System (FRS) offers you two retirement plans — the Investment Plan and the Pension Plan. As an FRS member, you get to choose the one that's right for you.

## Visit me at ChooseMyFRSplan.com

Visit ChooseMyFRSplan.com and join me for a quick interactive video. I'll ask you a few simple questions and, based on your answers, I'll let you know which FRS retirement plan may make the most sense for you. I'll also share some other great resources that can help you compare the plans yourself and submit your choice online.



Scan this code with your smartphone.

## Don't Miss Your Chance to Choose!

You have until 4:00 p.m. ET on the last business day of the 8th month after your month of hire to submit your choice. That might sound like a long time, but your deadline will be here before you know it. Take out your phone **now** and set yourself a reminder!

© 2020 MyFRS Florida Retirement System. All rights reserved.

## For Help Enrolling or to Enroll by Phone

Call the MyFRS Financial Guidance Line 1-866-446-9377 Option 4 (or TRS 711) 8:00 a.m. to 6:00 p.m. ET Learn more at MyFRS.com.

# Florida Retirement System



# Florida Retirement System

## Comparing the Plans: Investment Plan and Pension Plan

For complete plan details, refer to the Summary Plan Descriptions on MyFRS.com.

	Investment Plan	Pension Plan		
This is a	<b>401(k)-type investment plan.</b> It is designed primarily for employees who want greater control over their retirement plan and who want flexibility in how their benefit is paid at retirement.	<b>Traditional retirement pension plan.</b> It is designed for employees who are not comfortable with choosing investments and managing their own portfolio, and who want a guaranteed monthly retirement benefit.		
You qualify for a benefit after	<b>1 year of service.</b> Once you complete 1 year of service, you own all contributions and earnings in your account. If you leave FRS employment sooner, you own your employee contributions and any earnings on your contributions.	<b>8 years of service.</b> Once you complete 8 years of service, you qualify for a benefit which is payable when you reach retirement age as defined by the plan. If you leave FRS employment sooner, you own your employee contributions.		
Plan investment choices are made by	<b>You.</b> You are responsible for choosing investments from a diversified set of funds and for managing your account.	<b>The State.</b> The State is responsible for managing the Pension Plan Trust Fund.		
Your benefit is	<b>Based on your account balance.</b> Your account balance is based on your and your employer's contributions, the performance of your investments, and account fees and expenses.	<b>Based on a formula.</b> Your benefit is guaranteed and is based on a formula using your salary, years of service, FRS membership class, and age.		
When you retire, your benefit can be paid to you as	A lump sum, a rollover, an annuity, a customized payment schedule, or any combination of these.	Monthly payments for your lifetime. You will have options that provide continuing payments to your qualified beneficiary after your death.		
Who contributes to the plan?	Both plans require you to contribute 3% of your salary, beginning with your first paycheck. You cannot change the amount you contribute. Your employer also contributes a fixed percentage of your gross salary to the plan you choose. Contribution rates are set by the Florida Legislature.			

## **Have Questions?**

Get answers from an experienced, unbiased financial planner. There is no charge to you.

MyFRS Financial Guidance Line • 1-866-446-9377, Option 1 (TRS 711) 8:00 a.m. to 6:00 p.m. ET, Monday through Friday, except holidays.

# Florida Retirement System



The following services are available to you as a Florida Retirement System member. They are completely confidential, unbiased, and *FREE*.



## MyFRS Financial Guidance Line

**1-866-446-9377 (TRS 711), toll-free** 8:00 a.m. to 6:00 p.m. ET, Monday through Friday, except holidays (Division of Retirement available 8:00 a.m. to 5:00 p.m. ET)

**Option 1:** Speak with experienced EY financial planners about making an initial or  $2^{nd}$  Election, or get assistance with your MyFRS.com PIN or with other information available on MyFRS.com.

**Option 2:** Speak with experienced EY financial planners about any issue you think is important to your financial future. These planners work for **you**.

**Option 3:** Speak with the Division of Retirement about your Pension Plan account.

**Option 4:** Speak with the Investment Plan Administrator about your Investment Plan account.



### MyFRS.com

a Retirement System

This is your gateway to tools and information about your FRS retirement plan. Log in with your MyFRS.com PIN to access valuable personal tools and services.



## Workshop Webcasts

Attend as many of these free FRS financial planning workshops as you like. Sessions include "Using the FRS to Plan for Your Retirement," "Estate Planning," "Nearing Retirement," and more. For dates and times, visit www.MyFRS.com/Workshop.htm.

## **ADVISOR® SERVICE**

This free online service can help you estimate your retirement needs, choose investments, and create a personal financial plan that includes FRS and non-FRS retirement accounts. To access the service, log in to MyFRS.com.



## **Election CHOICE SERVICE**

As a new hire, you can elect to join the Investment Plan or the Pension Plan. You may also change retirement plans one time during your FRS career. The CHOICE SERVICE can help you with your initial election and with deciding whether changing plans by using your 2<sup>nd</sup> Election makes sense for you. Reemployed retirees enrolled July 1, 2017 or after are not eligible to use a 2<sup>nd</sup> Election. To access the service, log in to MyFRS.com or call the MyFRS Financial Guidance Line.

© 2020 MyFRS Financial Guidance Program. All rights reserved.

# **Voluntary Retirement Options**

## **Bay District Schools, FL**

## **MEANINGFUL NOTICE / PLAN SUMMARY INFORMATION 2023**

### 403(b) PLAN AND 457(b) DEFERRED COMPENSATION PLAN

The 403(b) and 457(b) Plans are valuable retirement savings options. This notice provides a brief explanation of the provisions, policies and rules that govern the 403(b) and 457(b) Plans offered.

Plan administration services for the 403(b) and 457(b) plans are provided by U.S. OMNI & TSACG Compliance Services. Visit the U.S. OMNI & TSACG Compliance Services' website (*https://www.tsacg.com*) for information about enrollment in the plan, investment product providers available, distributions, exchanges or transfers, 403(b) and/or 457(b) loans, and rollovers.

### ELIGIBILITY

Most employees are eligible to participate in the 403(b) and 457(b) plans immediately upon employment; however, private contractors, appointed/elected trustees and/or school board members are not eligible to participate in the 403(b) plan. Please verify if your employer allows student workers to participate in the 403(b) plan. Eligible employees may make voluntary elective deferrals to both the 403(b) and 457(b) plans and participants are fully vested in their contributions and earnings at all times.

### **EMPLOYEE CONTRIBUTIONS**

Traditional 403(b) and 457(b)

Upon enrollment, participants designate a portion of their salary that they wish to contribute to their traditional 403(b) and/or 457(b) account(s) up to their maximum annual contribution amount on a pre-tax basis, thus reducing the participant's taxable income. Contributions to the participant's 403(b) or 457(b) accounts are made from income paid through the employer's payroll system. Taxes on contributions and any earnings are deferred until the participant withdraws their funds.

#### <u>Roth 403(b)</u>

Contributions made to a Roth 403(b) account are after-tax deductions from your paycheck. Income taxes are not reduced by contributions you make to your account. All qualified distributions from Roth 403(b) accounts are tax-free. Any earnings on your deposits are not taxed as long as they remain in your account for five years from the date that your first Roth contribution was made. Distributions may be taken if you are 59½ (subject to plan document provisions) or at separation from service.

The Internal Revenue Service regulations limit the amount participants may contribute annually to tax-advantaged retirement plans and imposes substantial penalties for violating contribution limits. U.S. OMNI & TSACG Compliance Services monitors 403(b) plan contributions and notifies the employer in the event of an excess contribution.

### THE BASIC CONTRIBUTION LIMIT FOR 2023 IS \$22,500.

Additional provisions allowed:

### AGE-BASED ADDITIONAL AMOUNT

Participants who are age 50 or older any time during the year qualify to make an additional contribution of up to \$7,500 to the 403(b) and/or 457(b) accounts.

### THE SERVICE-BASED CATCH UP AMOUNT

The 403(b) special catch-up provision allows participants to make additional contributions of up to \$3,000 to the 403(b) account if, as of the preceding calendar year, the participant has completed 15 or more full years of employment with the current employer, not averaged over \$5,000 per year in annual contributions, and has not utilized catch-up contributions in excess of the aggregate of \$15,000. For a detailed explanation of this provision, please visit *https://www.tsacg.com.* 

#### ENROLLMENT

Employees who wish to enroll in the 403(b) and/or 457(b) plan must first select the provider and investment product best suited for their account. Upon establishment of the account with the selected provider, a "Salary Reduction Agreement" (SRA) form and/or a deferred compensation enrollment form and any disclosure forms must be completed and submitted to the employer. These forms authorize the employer to withhold 403(b) and/or 457(b) contributions from the employee's pay and send those funds to the Investment Provider on their behalf. A SRA form and/or a deferred compensation enrollment form must be completed to start, stop or modify contributions to 403(b) and/or 457(b) accounts. Unless otherwise notified by your employer, you may enroll and/or make changes to your current contributions anytime throughout the year.

Please note: The total annual amount of a participant's contributions must not exceed the Maximum Allowable Contribution (MAC) calculation. For convenience, a MAC calculator is available at https://www.tsacg.com.



# **Voluntary Retirement Options**

### INVESTMENT PROVIDER INFORMATION

A current list of authorized 403(b) and 457(b) Investment Providers and current employer forms are available on the employer's specific Web page at https://www.tsacg.com.

### PLAN DISTRIBUTION TRANSACTIONS

Distribution transactions may include any of the following depending on the employer's Plan Document: loans, transfers, rollovers, exchanges, hardships, unforeseen financial emergency withdrawals or distributions. Participants may request these distributions by completing the necessary forms obtained from the provider and plan administrator as required. All completed forms should be submitted to the plan administrator for processing.

#### PLAN-TO-PLAN TRANSFERS

A plan-to-plan transfer is defined as the movement of a 403(b) and/or 457(b) account from a previous plan sponsor's plan and retaining the same account with the authorized investment provider under the new plan sponsor's plan.

#### ROLLOVERS

Participants may move funds from one qualified plan account, i.e. 403(b) account, 401(k) account or an IRA, to another qualified plan account at age 59½ or when separated from service. Rollovers do not create a taxable event.

#### DISTRIBUTIONS

Retirement plan distributions are restricted by IRS regulations. A participant may not take a distribution of 403(b) plan accumulations unless they have attained age 59½ or separated from service in the year in which they turn 55 or older. Generally, a distribution cannot be made from a 457(b) account until you have reach age 59½ or have a severance from employment. In most cases, any withdrawals made from a 403(b) or 457(b) account are taxable in full as ordinary income.

#### EXCHANGES

Within each plan, participants may exchange account accumulations from one investment provider to another investment provider that is authorized under the same plan; however, there may be limitations affecting exchanges, and participants should be aware of any charges or penalties that may exist in individual investment contracts prior to exchange. Exchanges can only be made from one 457(b) plan to another 457(b) plan, or from one 403(b) plan to another 403(b) plan.

#### 403(b) and 457(b) PLAN LOANS

Participants may be eligible to borrow their 403(b) and/or 457(b) plan accumulations depending on the provisions of their 403(b) and/or 457(b) account contract and provisions of the employer plan. If loans are available, they are generally granted for a term of five years or less (general-purpose loans). Loans taken to purchase a principal residence can extend the term beyond five years depending on the provisions of their 403(b) and/or 457(b) account contract and provisions of the employer. Details and terms of the loan are established by the provider. Participants must repay their loans through monthly payments as directed by the provider. Prior to taking a loan, participants should consult a tax advisor.

#### HARDSHIP WITHDRAWALS

Participants may be able to take a hardship withdrawal in the event of an immediate and heavy financial need. To be eligible for a hardship withdrawal according to IRS Safe Harbor regulations, you must verify and provide evidence that the distribution is being taken for specific reasons. These eligibility requirements to receive a Hardship withdrawal are provided on the Hardship Withdrawal Disclosure form at *https://www.tsacg.com*.

#### UNFORESEEN FINANCIAL EMERGENCY WITHDRAWAL

You may be able to take a withdrawal from your 457(b) account in the event of an unforeseen financial emergency. An unforeseeable emergency is defined as a severe financial hardship of the participant or beneficiary. The eligibility requirements to receive a Unforeseen Financial Emergency Withdrawal are provided on the Unforeseen Financial Emergency Withdrawal Disclosure form at https://www.tsacg.com.

#### **EMPLOYEE INFORMATION STATEMENT**

Participants in defined contribution plans are responsible for determining which, if any, investment vehicles best serve their retirement objectives. The 403(b) and 457(b) plan assets are invested solely in accordance with the participant's instructions. The participant should periodically review whether his/her objectives are being met, and if the objectives have changed, the participant should make the appropriate changes. Careful planning with a tax advisor or financial planner may help to ensure that the supplemental retirement savings plan meets the participant's objectives.

## PLAN ADMINISTRATOR CONTACT INFORMATION

Transactions

P.O. Box 4037 Fort Walton Beach, FL 32549 Toll-free: 1-888-796-3786 https://www.tsgca.com 73 Eglin Parkway NE, Suite 202 Fort Walton Beach, FL 32548 Toll-free: 1-888-796-3786 https://www.tsacg.com

For overnight deliveries

© 2023 U.S. OMNI & TSACG Compliance Services All rights reserved

## **FBMC Privacy Statement**

This statement applies to products administered by FBMC Benefits Management, Inc. and its wholly-owned subsidiaries, including VISTA Management Company (collectively "FBMC"). FBMC takes your privacy very seriously. As a provider of products and services that involve compiling personal, and sometimes sensitive, information, protecting the confidentiality of that information has been, and will continue to be, a top priority of FBMC. This Privacy Statement explains how FBMC handles and protects the personal information we collect.

Please note that the information we collect and the extent to which we use it will vary depending on the product or service involved. In many cases, we may not collect all of the types of information noted below. Note: this Privacy Statement is not meant to be a Privacy Notice as defined by the Health Insurance Portability and Accountability Act (HIPAA), as amended.

FBMC's privacy statement is as follows:

#### We collect only the customer information necessary to consistently deliver responsive services.

FBMC collects information that helps serve your needs, provide high standards of customer service, and fulfill legal and regulatory requirements. The sources and types of information collected generally varies depending on the products or services you request and may include:

- Information provided on enrollment and related forms, for example, name, age, address, Social Security number, email address, annual income, health history, marital status, and spousal and beneficiary information.
- Responses from you and others, such as information relating to your employment and insurance coverage.
- Information about your relationships with us, such as products and services purchased, transaction history, claims history, and premiums.
- Information from hospitals, doctors, laboratories and other companies about your health condition, used to process claims and prevent fraud.
- II. Under federal law, you have certain rights with respect to your protected health information.

You have rights to see and copy the information, receive an accounting of certain disclosures of the information and, under certain circumstances, amend the information. You also have the right to file a complaint with your employer or with the Secretary of the U.S. Department of Health and Human Services if you believe your privacy rights have been violated.

#### III. We maintain safeguards to ensure information security.

We are committed to preventing unauthorized access to personal information. We maintain physical, electronic, and procedural safeguards for protecting personal information. We restrict access to personal information to those employees, insurance companies, and service providers who need to know that information to provide products or services to you.

#### IV. We limit how, and with whom, we share customer information.

We do not sell lists of our customers, and under no circumstances do we share personal health information for marketing purposes. With the following exceptions, we will not disclose your personal information without your written authorization. We may share your personal information with insurance companies with whom you are applying for coverage, or to whom you are submitting a claim. We will share personal information of VISTA 401(k) participants with the plan's record keeper. We also may disclose personal information as permitted or required by law or regulation. For example, we may disclose information to comply with an inquiry by a government agency or regulator, in response to a subpoena, or to prevent fraud. If you no longer have a customer relationship with us, we will still treat your information as we otherwise would. The words "you" and "customer" are used to mean any individual who obtains or has obtained an insurance, financial product or service from FBMC that is to be used primarily for personal or family purposes.

## **Notice Of Social Security Number Disclosure**

Section 119.071(5)(a) - Florida Statutes requires agencies to notify individuals of the purpose(s) that require the collection of Social Security numbers.

Bay District Schools collects Social Security numbers (SSNs) for the following payroll/ benefit enrollment purposes:

 The Internal Revenue Service and Social Security Administration require a Social Security number on a Form W-4, that is used to determine how much federal withholding tax is to be collected and Federal Insurance Contribution Act (FICA) tax on wages paid and later reported in a W-2 Wage and Tax Statement.

2, The TERMS Human Resources software program requires use of Social Security numbers as the primary personal identifier of employees for wages, leaves, payroll deductions and to generate the annual W-2 Wage and Tax Statement. This is a secondary identifier, as all employees have been issued an Employee Number to be utilized for day-to-day situations.

 Social Security numbers for employees and dependents are required for enrollment in the group health insurance, life insurance, dental insurance and vision insurance. Other various miscellaneous voluntary payroll deductions may require the use of Social Security numbers.

4. Social Security numbers are utilized to report to the various voluntary payroll deduction providers the individuals and deduction amount for each payroll.

5. A Social Security number is required on the Direct Deposit Authorization Form to ensure that the banking information provided matches that of the individual.

Social Security numbers are required by the Florida Division of Retirement to report earnings used to document creditable years of service in the Florida Retirement System.

The Employee Identification Number assigned to each employee has been established to eliminate the use of your Social Security Number. Bay District Schools recommends that this be utilized whenever possible to protect your information.

The Social Security numbers of all current and former employees are confidential and exempt from s. 119.07(1) and s. 24(a), Art. 1 of the State Constitution.

## **HIPAA** Privacy

The Plan complies with the privacy requirements of the Health Insurance Portability and Accountability Act (HIPAA). These requirements are described in a Notice of Privacy that was previously given to you. A copy of this notice is available upon request.

## **HIPAA Special Enrollment Notice**

If you are declining enrollment for yourself or your dependents (including your spouse) because of other health insurance or group health plan coverage, you may be able to enroll yourself and your dependents in this plan if you or your dependents lose eligibility for that other coverage (or if the employer stops contributing toward your or your dependents' other coverage). However, you must request enrollment within 30 days or any longer period that applies under the plan after your or your dependents' other coverage ends (or after the employer stops contributing toward the other coverage).

In addition, if you have a new dependent as a result of marriage, birth, adoption, or placement for adoption, you may be able to enroll yourself and your dependents. However, you must request enrollment within 30 days or any longer period that applies under the plan after the marriage, birth, adoption, or placement for adoption.

To request special enrollment or obtain more information, contact:

Kelly Starling starlKd@bay.K12.fl.us 850-767-4213 1311 Balboa Ave., Ste. 228, Panama City, FL 32401 U.S. Department of Health and Human Services Centers for Medicare & Medicaid Services cms.hhs.gov 1-877-267-2323, Menu Option 4, Ext. 61565

## Women's Health and Cancer Rights Act of 1998 (WHCRA) Annual Notice

Do you know that your plan, as required by the Women's Health and Cancer Rights Act of 1998, provides benefits for mastectomy-related services including all stages of reconstruction and surgery to achieve symmetry between the breasts, prostheses, and complications resulting from a mastectomy, including lymphedemas? Call your Plan Administrator for more information.

## **Newborn and Mothers Health Protection Act**

The Newborn and Mothers Health Protection Act has set rules for group health plans and insurance issuers regarding restrictions to coverage for hospital stays in connection with childbirth.

The length of stay may not be limited to less than: 48 hours following a vaginal delivery OR 96 hours following a cesarean section.

Determination of when the hospital stay begins is based on the following:

- For an in the hospital delivery: The stay begins at the time of the delivery. For multiple births, the stay begins at the time of the last delivery.
- For a delivery outside the hospital (i.e. birthing center): The stay begins at the time of admission to the hospital.
- Requiring authorization for the stay is prohibited. If the attending provider and mother are both in agreement, then an early discharge is permitted.

Group Health Plans may not:

- Deny eligibility or continued eligibility to enroll or renew coverage to avoid these requirements.
- Try to encourage the mother to take less by providing payments or rebates.
- Penalize a provider or provide incentives to a provider in an attempt to induce them to furnish care that is not consistent with these rules.

These rules do not mandate hospital stay benefits on a plan that does not provide that coverage. The group plan is not prohibited from imposing deductibles, coinsurance, or other cost-sharing related to the benefits.

## **Patient Protection Notice**

Your carrier generally may require the designation of a primary care provider. You have the right to designate any primary care provider who participates in your network and who is available to accept you or your family members. Until you make this designation, your carrier may designate one for you. For information on how to select a primary care provider, and for a list of the participating primary care providers, contact Capital Health Plan at 850-383-331.

For children, you may designate a pediatrician as the primary care provider. You do not need prior authorization from your carrier or from any other person (including a primary care provider) in order to obtain access to obstetrical or gynecological care from a health care professional in your network who specializes in obstetrics or gynecology. The health care professional, however, may be required to comply with certain procedures, including obtaining prior authorization for certain services, following a pre-approved treatment plan, or procedures for making referrals. For a list of participating health care professionals who specialize in obstetrics or gynecology, contact Capital Health Plan at 850-383-3311

## **COBRA Q&A**

#### What Benefits Am I Eligible For If I Terminate Employment?

During the plan year, except as otherwise provided by law and in accordance with your employer's plan(s), terminating employees are covered until the last day of the month following 31 days after termination, provided you make necessary contributions. If termination occurs in the month of December, then coverage will cease no later than Dec. 31, 2023. You can continue certain benefits by contacting the following within 30 days of your termination of employment:

 Human Resources Administration for benefits continuation and to obtain information on the Family Medical Leave Act (FMLA). Call 850-702-5857 to apply for continuation, on a post-tax basis, of your Medical, Dental, Vision and Dependent FSA coverage.

#### Overview

COBRA is a continuation of Plan coverage when it would otherwise end because of a life event, also called a "qualifying event." After a qualifying event, COBRA continuation coverage must be offered to each person who is a "qualified beneficiary." You, your spouse, and your dependent children could become qualified beneficiaries if coverage under the Plan is lost because of the qualifying event. Under the Plan, qualified beneficiaries who elect COBRA continuation coverage must for COBRA continuation coverage.

If you're an employee, you'll become a qualified beneficiary if you lose your coverage under the Plan because of the following qualifying events:

- · Your hours of employment are reduced, or
- ${\ensuremath{\cdot}}$  Your employment ends for any reason other than your gross misconduct.

If you're the spouse of an employee, you'll become a qualified beneficiary if you lose your coverage under the Plan because of the following qualifying events:

- Your spouse dies;
- Your spouse's hours of employment are reduced;
- Your spouse's employment ends for any reason other than his or her gross misconduct;
- · Your spouse becomes entitled to Medicare benefits (under Part A, Part B, or both); or
- You become divorced or legally separated from your spouse.

Your dependent children will become qualified beneficiaries if they lose coverage under the Plan because of the following qualifying events:

- The parent-employee dies;
- The parent-employee's hours of employment are reduced;
- The parent-employee's employment ends for any reason other than his or her gross misconduct;
- The parent-employee becomes entitled to Medicare benefits (Part A, Part B, or both);

- The parents become divorced or legally separated; or
- The child stops being eligible for coverage under the Plan as a "dependent child."

### When is COBRA available?

The Plan will offer COBRA continuation coverage to qualified beneficiaries only after the Plan Administrator has been notified that a qualifying event has occurred. The employer must notify the Plan Administrator of the following qualifying events:

- · The end of employment or reduction of hours of employment;
- Death of the employee; or
- The employee's becoming entitled to Medicare benefits (under Part A, Part B, or both).

For all other qualifying events (divorce or legal separation of the employee and spouse or a dependent child's losing eligibility for coverage as a dependent child), you must notify the Plan Administrator within 60 days after the qualifying event occurs. You must provide this notice to the Human Resources Administrator.

#### **Options Besides COBRA**

Instead of enrolling in COBRA continuation coverage, there may be other coverage options for you and your family through the Health Insurance Marketplace, Medicaid, or other group health plan coverage options (such as a spouse's plan) through what is called a "special enrollment period." Some of these options may cost less than COBRA continuation coverage. You can learn more about many of these options at healthcare.gov.

#### More Information

This COBRA Q&A section does not fully describe continuation coverage or other rights under the Plan. More information about continuation coverage and your rights under the Plan is available from your employer.

#### Keep Address Updated

To protect your family's rights, let your Plan Administrator know about any changes in the addresses of family members. You should also keep a copy, for your records, of any notices you send to the Plan Administrator.

## Important Notice from Bay District Schools About Your Prescription Drug Coverage and Medicare

This notice applies ONLY to individuals who are **over age 65 and on Medicare** or **approaching age 65 and eligible for Medicare** or **receiving Medicare Disability benefits**. Please disregard this notice if you are not in one of these categories of individuals.

Please read this notice carefully and keep it where you can find it. This notice has information about your current prescription drug coverage with Bay County School District and about your options under Medicare's prescription drug coverage. This information can help you decide whether or not you want to join a Medicare drug plan. If you are considering joining, you should compare your current coverage, including which drugs are covered at what cost, with the coverage and costs of the plans offering Medicare prescription drug coverage in your area. Information about where you can get help to make decisions about your prescription drug coverage is at the end of this notice.

There are four important things you need to know about your current coverage and Medicare's prescription drug coverage:

- Medicare prescription drug coverage became available in 2006 to everyone with Medicare. You can get this coverage if you join a Medicare Prescription Drug Plan or join a Medicare Advantage Plan (like an HMO or PPO) that offers prescription drug coverage. All Medicare drug plans provide at least a standard level of coverage set by Medicare. Some plans may also offer more coverage for a higher monthly premium.
- 2. Bay County School District has determined that the prescription drug coverage offered by the Florida Blue under the BlueChoice 317 Plan, BlueChoice Enhanced 0317 Plan and the HSA 5192/5193 Plan, on average for all plan participants, are expected to pay out as much as standard Medicare prescription drug coverage pays and is considered Creditable Coverage. Because your existing coverage is Creditable Coverage, you can keep this coverage and not pay a higher premium (a penalty) if you later decide to join a Medicare drug plan.
- 3. Bay County School District has determined that the prescription drug coverage offered by the Florida Blue under the BlueOptions 3900 PPO, is on average for all plan participants, NOT expected to pay out as much as standard Medicare prescription drug coverage pays. Therefore, your coverage is considered Non-Creditable Coverage. This is important because, most likely, you will get more help with your drug costs if you join a Medicare drug plan, than if you only have prescription drug coverage from the Florida Blue BlueOptions 3900 PPO Plan. This also is important because it may mean that you may pay a higher premium (a penalty) if you do not join a Medicare drug plan when you first become eligible.

You can keep your current coverage from Bay County School District. However because your coverage is non-creditable, you have decisions to make about Medicare prescription drug coverage that may affect how much you pay for that coverage, depending on if an when you join a drug plan. When you make your decision, you should compare your current coverage, including what drugs are covered, with the coverage and cost of the plans offering Medicare prescription drug coverage in your area. Read this notice carefully – it explains your options.

#### When Can You Join A Medicare Drug Plan?

You can join a Medicare drug plan when you first become eligible for Medicare and each year from October 15th through December 7th.

13

#### When Will You Pay A Higher Premium (Penalty) To Join A Medicare Drug Plan?

#### Florida Blue BlueChoice Enhanced 0317 and the HSA 5192/5193 Plans

You should know that if you drop or lose your coverage with Bay County School District and don't join a Medicare drug plan within 63 continuous days after your current coverage ends, you may pay a higher premium (a penalty) to join a Medicare drug plan later.

If you go 63 continuous days or longer without creditable prescription drug coverage, your monthly premium may go up by at least 1% of the Medicare base beneficiary premium per month for every month that you did not have that coverage. For example, if you go nineteen months without creditable coverage, your premium may consistently be at least 19% higher than the Medicare base beneficiary premium. You may have to pay this higher premium (a penalty) as long as you have Medicare prescription drug coverage. In addition, you may have to wait until the following October to enroll.

#### Florida Blue BlueOptions 3900

Since the coverage under the Florida Blue BlueOptions 3900 plan is not creditable, depending on how long you go without creditable prescription drug coverage you may pay a penalty to join a Medicare drug plan. Starting with the end of the last month that you were first eligible to join a Medicare drug plan but didn't join, if you go 63 continuous days or longer without prescription drug coverage that's creditable, your monthly premium may go up by at least 1% of the Medicare base beneficiary premium per month for every month that you did not have that coverage. For example, if you go nineteen months without creditable coverage, your premium may consistently be at least 19% higher than the Medicare base beneficiary premium (penalty) as long as you have Medicare prescription drug coverage. In addition, you may have to wait until the following October to join.

#### What Happens To Your Current Coverage If You Decide to Join A Medicare Drug Plan?

If you decide to join a Medicare drug plan, your current Florida Blue coverage will be affected. You can keep this coverage if you elect to join a Medicare drug plan and your Florida Blue health plan will coordinate your benefits with Medicare for drug coverage. See pages 7-11 of the CMS Disclosure of Creditable Coverage to Medicare Part D Eligible Individuals Guidance located at http://www.cms.hhs.gov/CreditableCoverage/, which outlines the prescription drug plan provisions/options that Medicare eligible individuals may have available to them when they become eligible for Medicare Part D.

If you do decide to join a Medicare drug plan and drop your current Bay County School District (Florida Blue) coverage, be aware that you and your dependents may not be able to get this coverage back. Also note, that it is not possible to drop your Bay County School District drug coverage without also dropping your health coverage.

#### For more information about this notice or your current prescription drug coverage...

Contact our office for further information or contact Florida Blue at 1-800-352-2583. NOTE: You will receive this notice each year. You will also get it before the next period you can enroll in a Medicare drug plan, or if this coverage through Bay County School District changes. You also may request a copy of this notice at any time.

#### For more information about your options under Medicare prescription drug coverage...

More detailed information about Medicare plans that offer prescription drug coverage is in the "Medicare & You" handbook. You'll get a copy of the handbook in the mail every year from Medicare. You may also be contacted directly by Medicare drug plans. For more information about Medicare prescription coverage:

#### Visit www.medicare.gov

- Call your State Health Insurance Assistance Program (see your copy of the "Medicare & You" handbook for their telephone number) for personalized help,
- Call 1-800-MEDICARE (1-800-633-4227). TTY users should call 1-877-486-2048.

If you have limited income and resources, extra help paying for Medicare prescription drug coverage is available. For information about this extra help, visit Social Security (SSA) on the web at **www.socialsecurity.gov**, or call them at 1-800-772-1213 (TTY 1-800-325-0778).

Remember: Keep this Creditable Coverage notice. If you decide to join one of the Medicare drug plans, you may be required to provide a copy of this notice when you join to show whether or not you have maintained creditable coverage and whether or not you are not required to pay a higher premium (a penalty).

Date: November 1, 2023 Name of Entity/Sender: Bay County School District Contact-Position/Office: Insurance Department Address: 1311 Balboa Avenue, Panama City, FL 32401 Phone Number: 850-767-4213

### Health Insurance Marketplace Notice

### **Part A: General Information**

The Marketplace is designed to help you find health insurance that meets your needs and fits your budget. The Marketplace offers "one-stop shopping" to find and compare private health insurance options. You may also be eligible for a new kind of tax credit that lowers your monthly premium right away.

#### Can I Save Money on my Health Insurance Premiums in the Marketplace?

You may qualify to save money and lower your monthly premium, but only if the Bay County School District offers coverage that doesn't meet certain standards. Your household income will determine the amount of available savings on your premium.

## Does Employer Health Coverage Affect Eligibility for Premium Savings through the Marketplace?

Yes. If you have an offer of health coverage from the district that meets certain standards, you will not be eligible for a tax credit through the Marketplace and may wish to enroll in the employer health plan. However, you may be eligible for a tax credit that lowers your monthly premium, or a reduction in certain cost-sharing if the district does not offer coverage that meets certain standards. If the cost of a plan from the District that would cover you (and not any other members of your family) is more than 9.5 percent of your household income for the year, or if the coverage your employer provides does not meet the "minimum value" standard set by the Affordable Care Act, you may be eligible for a tax credit.

Note: If you purchase a health plan through the Marketplace instead of accepting health coverage offered by the District, then you may lose the employer contribution (if any) to the District-offered coverage. Also, this employer contribution – as well as your employee contribution to employer-offered coverage – is often excluded from income for Federal and State income tax purposes. Your payments for coverage through the Marketplace are made on an after-tax basis.

#### How Can I Get More Information?

For more information about your coverage, please check your summary plan description or contact the Insurance Department at 850-767-4213, or see Kelly Starling.

The Health Insurance Marketplace can help you evaluate coverage options, eligibility for coverage through the Marketplace and its cost. Please visit **Healthcare.gov** for more information, including an online application for health insurance coverage and contact information for a Health Insurance Marketplace in your area.

More details on the following page.

## PART B: Information About Health Coverage Offered by Your Employer

This section contains information about any health coverage offered by your employer. If you decide to complete an application for coverage in the Marketplace, you will be asked to provide this information. This information is numbered to correspond to the Marketplace application.

3. Employer name	4. Employer Identification Number (EIN)				
School Board of Bay County, Florida			59-6000511		
5. Employer address			6. Employer phone number		
1311 Balboa Avenue					
7. City		8. State		9. ZIP code	
Panama City			Ľ	32401	
10. Who can we contact about employee health coverage at this job?					
Kelly Starling					
11. Phone number (if different from above)	12. Email address				
850-767-4213 starlkd@bay.k12		2.fl.	us		

Here is some basic information about health coverage offered by this employer:

•As your employ	ver, we offer a health plan to: All employees. Eligible employees are:
	All employees. Eligible employees ale.
X	Some employees. Eligible employees are:
	Eligible employees are: Full-time employees who are covered under the collective bargaining units authorized by the District and full-time confidential, licensed and administrative employees
•With respect to dependents: X We do offer coverage. Eligible dependents are:	
	Spouse, dependent children up to age 26, or older under special eligibility conditions of above employees
	We do not offer coverage

- We do not offer coverage.
- If checked, this coverage meets the minimum value standard, and the cost of this coverage to you is intended to be affordable, based on employee wages.
  - \*\* Even if your employer intends your coverage to be affordable, you may still be eligible for a premium discount through the Marketplace. The Marketplace will use your household income, along with other factors, to determine whether you may be eligible for a premium discount. If, for example, your wages vary from week to week (perhaps you are an hourly employee or you work on a commission basis), if you are newly employed mid-year, or if you have other income losses, you may still qualify for a premium discount.

If you decide to shop for coverage in the Marketplace, **HealthCare.gov** will guide you through the process. Here's the employer information you'll enter when you visit **HealthCare.gov** to find out if you can get a tax credit to lower your monthly premiums.

## Premium Assistance Under Medicaid And The Children's Health Insurance Program (CHIP)

If you or your children are eligible for Medicaid or CHIP and you're eligible for health coverage from your employer, your state may have a premium assistance program that can help pay for coverage, using funds from their Medicaid or CHIP programs. If you or your children aren't eligible for Medicaid or CHIP, you won't be eligible for these premium assistance programs but you may be able to buy individual insurance coverage through the Health Insurance Marketplace. For more information, visit www.healthcare.gov.

If you or your dependents are already enrolled in Medicaid or CHIP and you live in a State listed below, contact your State Medicaid or CHIP office to find out if premium assistance is available.

If you or your dependents are NOT currently enrolled in Medicaid or CHIP, and you think you or any of your dependents might be eligible for either of these programs, contact your State Medicaid or CHIP office or dial 1-877-KIDS NOW or www.insurekidsnow.gov to find out how to apply. If you qualify, ask your state if it has a program that might help you pay the premiums for an employer-sponsored plan.

If you or your dependents are eligible for premium assistance under Medicaid or CHIP, as well as eligible under your employer plan, your employer must allow you to enroll in your employer plan if you aren't already enrolled. This is called a "special enrollment" opportunity, and you must request coverage within 60 days of being determined eligible for premium assistance. If you have questions about enrolling in your employer plan, contact the Department of Labor at www.askebsa.dol.gov or call 1-866-444-EBSA (3272).

If you live in Florida, you may be eligible for assistance paying your employer health plan premiums.

If you reside outside of Florida, view the entire CHIP Model Notice online at www.dol.gov/sites/default/files/ebsa/laws-and-regulations/laws/chipra/model-notice.doc

Contact your state for more information on eligibility.

## FLORIDA - MEDICAID

Website: http://flmedicaidtplrecovery.com/hipp/

Phone: 1-877-357-3268

To locate the list of states, current as of July 31, 2023, or to view states that have recently added a premium assistance program since July 31, 2022, or for more information on special enrollment rights, contact either:

U.S. Department of Labor Employee Benefits Security Administration www.dol.gov/agencies/ebsa 1-866-444-EBSA (3272)

U.S. Department of Health and Human Services Centers for Medicare & Medicaid Services www.cms.hhs.gov 1-877-267-2323, Menu Option 4, Ext. 61565

# Notes

# **Benefits Provider Directory**

## **Bay District Schools**

### Insurance

Kelly Starling - 850-767-4213 Brittani Wolfe - 850-767-5284 Fax - 850-767-4225

## Payroll

Danielle Schultz - 850-767-4237 Rhonda Taylor - 850-767-4277 Candace Rentz - 850-767-4243

www.bay.k12.fl.us/bds-benefits

## Florida Blue

## **Medical Plan**

BlueChoice 0317 BlueOptions 03900 BlueOptions 05192/05193 HSA Compatible Plan

Customer Service: 1-800-352-2583

www.floridablue.com

## Teladoc

Telehealth Customer Service: 1-800-TELADOC

www.Teladoc.com

## **Delta Dental**

Dental Plan Customer Service: 1-800-521-2651

Group 17951

www.DeltaDentalIns.com

## Humana Vision (Humana Insight)

Vision Plan Member Services: 1-877-398-2980

Humana.com

## **Optum Financial**

Flexible Spending Accounts Customer Service: 1-888-339-3685

www.OptumFinancial.com

## **HSA Bank**

### Healthcare Savings Accounts BlueOptions HSA 05192/05193 Only

Customer Service: 1-855-731-5213

www.HSABank.com

## **Bay Educators Wellness Center**

PanCare Bay Educators Wellness Center: 850-818-0025 bay.k12.fl.us/bay-educators-wellness-center

## **Allstate Benefits**

**Accident Insurance** 

Cancer Insurance

Critical Illness Insurance www.Allstate.com

## The Standard Insurance Company Insurance Company

Life and AD&D Insurance

**Short-Term Disability Insurance** 

Long-Term Disability Insurance www.standard.com

**FBNC** BENEFITS MANAGEMENT

Contract Administrator FBMC Benefits Management, Inc. P.O. Box 1878 • Tallahassee, Florida 32302-1878 www.fbmc.com

This guide does not contain a complete listing of all terms, conditions, or exclusions of the benefits listed herein, nor does it constitute an insurance certificate or policy. Certificates will be provided to participants following the start of the plan year, if applicable. Please refer to the policy and/or certificate of coverage for more information.